



Pavers	5
Bullnose	6
Flagstone	6
Holland	7
Roman	8
Roman Circle	9
Verano	11
Broadway 65mm	12
Fjord	14
Hexagon 65mm NEW	15
Boardwalk	16
Cobble	17
Holland 80mm	18
Mesa Flagstone	19
Navarro	20
Broadway 100mm	21
Broadway Planks 100mm	21
Broadway Contour 100mm <b>NEW</b>	21
Colonial Eco	24
Holland Eco	24
Turfstone Eco	24
Paver Material Requirements	25
Slabs	26
Arborwood	27
Bridgewood	28
Brookside	29
Diamond Face	30
Footing Pads	30
Lexington	31
Rosetta® Dimensional Flagstone R	32
Rosetta® Grand Flagstone 🍽	33
Stepping Stones	33
Terrace NEW	34

Walls & Steps	35
Architextures	36
Architextures Atlas	36
Bridgewood Wall	36
Keystone Compac <sup>®</sup> III	37
Keystone Linear NEW	37
MagnumStone™	38
Quarry Stone	39
RomanStack <sup>®</sup>	39
Rosetta® Belvedere 🏹	40
Rosetta® Dimensional Wall 発	41
Rosetta <sup>®</sup> Kodah R	41
Rosetta® Outcropping R	42
StackStone®	43
StackStone <sup>®</sup> Smooth NEW	43
Retaining Wall Material Requirements	43
Bridgewood Steps	44
Rosetta® Dimensional Steps 🔍	44
Rosetta <sup>®</sup> Irregular Steps 🔍	44
Finishing Touches	45
Granite Edger	46
I-Con Edger	46
Adhesive	47
Edge Restraint	47
Installation Tools	48
Landscaping Materials	48
Polymeric Sand	48
Installation Recommendations	49
Colours	50
Base	52

Landscape Kits	53
Quarry Stone Fireplace	54
Quarry Stone Compact Fireplace	54
Architextures Fire Pit	55
Bridgewood Fire Pit	55
Quarry Stone Fire Pit	56
Smooth Quarry Stone Fire Pit	56
Rosetta <sup>®</sup> Belvedere Fire Pit	57
Rosetta <sup>®</sup> Dimensional Fire Pit	57
StackStone Fire Pit	58
StackStone Fire Pit Accessories <b>NEW</b>	58
Barkman Outdoor Kitchen Kits	59
Specialty Products	62
Barrier Curbs	<b>62</b>
Highway Barrier Curbs	62
Curbs	62
Boat Ramp Pads	62
Splash Pads	62
Splash Faus	02
Pallet Return Guide	63
Returnable Pallet	63
Unreturnable Pallet	63
Important Information	64
The Environment	64
Barkman Warranty	64
Quality and Support Pledge	64
How to Order	64
Installation and Project Estimation Support	64
Colour Blend Information	64
Product Changes for 2023	64

Rosetta® Signature Collection



#### POLYBIND COMPLETE G2

For joints up to 4" in traditional and 2" in overlay applications

#### **Ideal for**

- Residential and Commercial use
- Traditional, overlay and Gator Base applications
- Concrete pavers, natural stones, wet cast products and clay pavers
- Streetscapes, commercial work, steep slopes, pool areas, patios, walkways, driveways and parking areas

#### **Features**

- Traditional applications, Rain safe 15 minutes after water activation
- Overlay applications, Rain safe 24 hours after water activation





15 YEAR

POLYBIND

COMPLETE

PID

CHNOLOGY

OSHA ASTM C-144

INTELLIGENT POLYMERIC SAND

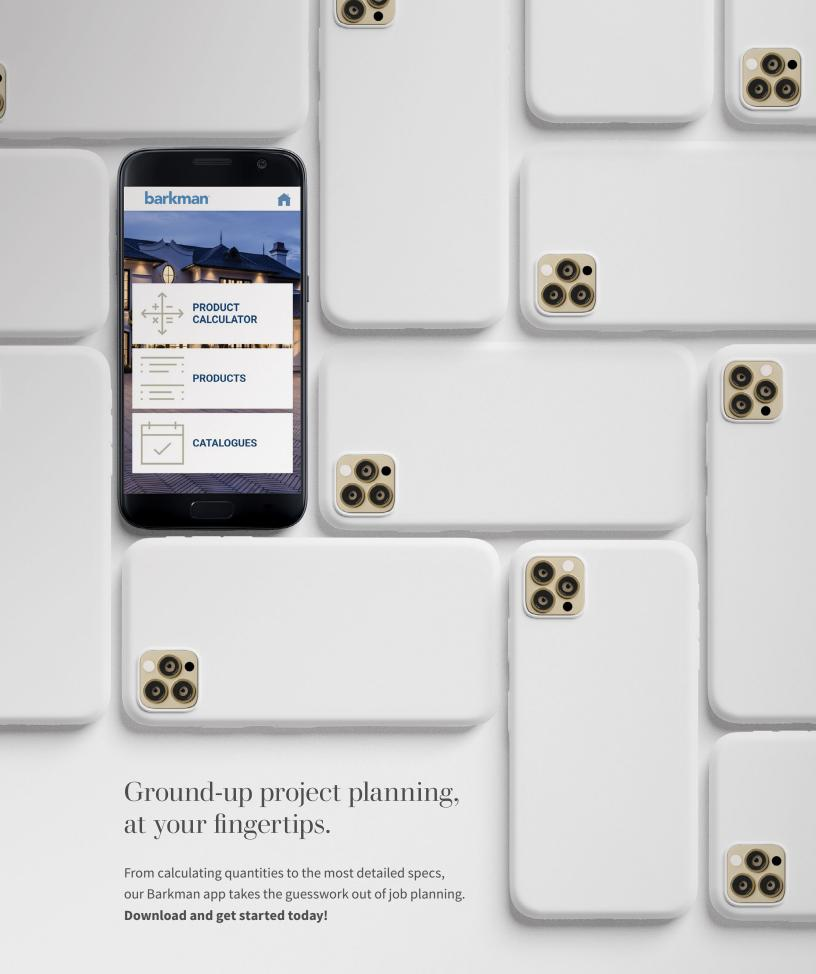
NO DUST HAZE FREE NO BLOWER

**ONE WATERING** 

FOR PAVER & STONE JOINTS UP TO 4" FOR OVERLAY & NON-OVERLAY APPLICATION

**RESIDENTIAL & COMMERCIAL USE** 





## barkman

## PRODUCTS

Being at the cutting edge of design and technology means we are continually updating and expanding our product line. Please enjoy our new offerings for 2023:

#### Hexagon 65mm

Creative opportunities are made possible with our new Hexagon 65mm paver. This product matches well with our Broadway 65mm to make your own unique spaces.

#### Broadway Contour 100mm

This product is our latest addition to the Broadway family which has the versatility of Broadway with a new, textured face.

#### StackStone Fire Pit Coping and Liner

Upgrade your fire pit and increase its longevity with our Coping and Liner for our StackStone fire pits.



## PAVERS

Whether it is a large or small project, Barkman pavers offer a wide selection of options for your patio, walkway, driveway or parking space. Far from just looks, our pavers offer quality assurance through testing and the use of superior grade materials throughout the manufacturing process. We believe we have a paver for any aspiring design.

### Bullnose

		UNIT				PALLET						
DESCRIPTION	SIZE (L	X W X H)	FACE AREA		WEIGHT	NO. OF	NO. OF	TOTAL L	ENGTH	WEIGHT	PRICE	
	MM	IN	M2	SQ FT	LB	UNITS	HORIZONTAL LAYERS	Μ	LNFT	LNFT LB		
Roman (Tumbled)	305 x 152 x 60	12 x 6 x 2.36	0.04	0.5	13	144	9	21.95	72	1872		
Smooth	305 x 152 x 60	12 x 6 x 2.36	0.04	0.5	13	144	3	21.95	72	1872		
COLOURS	ITEM NO. SMOOTH	ITEM NO. ROM	/IAN									
Charcoal	202691	213727										


**Notes:** Product available to order in full pallets only. A \$35.00 returnable pallet fee will be charged to any bundle of Smooth and Roman Bullnose pavers. Special order minimum quantity is 1000 sq ft. Contact your local Barkman sales representative for further details. When installing this product, make sure to include a 2-5mm gap between each unit. This will provide enough room for the jointing sand and make installation easier. The Unit of Measure for Bullnose is Each.

#### Flagstone

		UNIT				PALLET						
DESCRIPTION	SIZE (L)	FACE AREA		WEIGHT	NO. OF	NO. OF	NO. OF	FACE	AREA	WEIGHT	PRICE	
	MM	IN	M2	SQ FT	LB	HORIZONTAL LAYERS	UNITS	ROWS	M2	SQ FT	LB	
Flagstone Paver	457.3 x 379.1/228 x 60	18 x 14.92/8.98 x 2.36	0.11	1.21	35	10	80	-	9.01	96.8	2800	
COLOURS	ITEM NO.			~								
Sierra Grey	214580			Cart		$\sim$						
Antique Brown	214579			~	7							
				1								
					1							

**Notes:** Available to order in full pallets only. Recommended to use **Paver Saver Mat (103164)** between plate compactor and surface. Each pallet has six different patterned blocks. Recommended to use Polybind Complete G2 Polymeric Sand to accommodate the false joints. A \$35.00 returnable pallet fee will be charged to any bundle of Flagstone. Special order minimum quantity is 1000 sq ft. Contact your local Barkman sales representative for further details. When installing this product, make sure to include a 2-5mm gap between each unit. This will provide enough room for the jointing sand and make installation easier. The Unit of Measure for Flagstone is Each.

#### PATTERNS



Pieces per 100 sq. ft. 83 pieces Flagstone = 100% of total area


## Holland


		UNIT				P	ALLET RO	W						
DESCRIPTION	SIZE (L)	KWXH)	FACE AREA		WEIGHT	NO. 0F	FACE AREA		AREA NO. OF		FACE AREA		WEIGHT	PRICE
	MM	IN	M2	SQ FT	LB	UNITS	M2	SQ FT	UNITS	ROWS	M2	SQ FT	LB	
8 x 4	210 x 105 x 60	8.27 x 4.13 x 2.36	0.02	0.24	6.73	80	1.76	19.2	400	5	8.92	96	2691	
8 x 8	210 x 210 x 60	8.27 x 8.27 x 2.36	0.04	0.48	13.46	40	1.76	19.2	200	5	8.92	96	2691	
COLOURS	ITEM NO. 8X4	ITEM NO. 8X8			1		1							
Natural	202720	-				7-	1							
Charcoal	202734	202801				/								
Antique Brown	202740	-												
Sierra Grey	202739	202805		/		T	-							
Graphite (BC only)	143572													
Desert Buff (BC only)	202742						_							

Specs: Holland has 10 horizontal layers per pallet and each layer is 9.6 sq. ft per layer.


**Notes:** Holland pavers can be installed in a running bond or herringbone pattern with border options that can be combined with other pavers. The patterns listed below can also be used on our 8CM Holland paver. To calculate soldier course, multiply lineal footage by 0.7; this will indicate the square footage of Holland required. To calculate sailor course, multiply lineal footage by 0.35, this will indicate the square footage of Holland required. A \$35.00 returnable pallet fee will be charged to any bundle of Holland. Contact your local Barkman sales representative for further details. Special order minimum quantity is 1000 sq ft per size. The Unit of Measure for Holland is Each.








Herringbone Pieces per 100 sq. ft. 417 pieces: 8 x 4 = 100% of total area

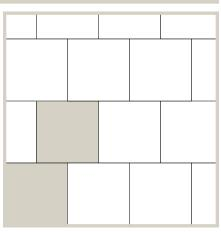


Soldier Course

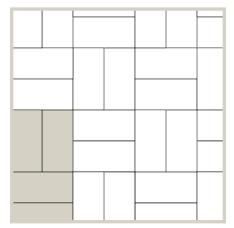
Running Bond 1 Pieces per 100 sq. ft. 417 pieces: 8 x 4 = 100% of total area







Running Bond 2 Pieces per 100 sq. ft. 209 pieces: 8 x 8 = 100% of total area



Parquet Pieces per 100 sq. ft. 417 pieces: 8 x 4 = 100% of total area

#### Roman

			UNIT					Р	ALLET RO	W			PALLET			
DESCRIPTION		SIZE (L X V	VXH)		FACE	AREA	WEIGHT	NO. OF	FACE	FACE AREA		NO. OF	FACE	AREA	WEIGHT	PRICE
	MM		IN	IN		SQ FT	LB	UNITS	M2	SQ FT	UNITS	ROWS	M2	SQ FT	LB	
8 x 4	210 x 105	x 60	8.27 x 4.13 x 2	.36	0.02	0.24	6.73	80	1.76	19.2	400	5	8.92	96	2691	
8 x 6	210 x 157.	5 x 60	8.27 x 6.20 x 2	.36	0.03	0.36	10.09	50	1.65	18.0	250	5	8.36	90	2523	
8 x 10	210 x 262.	5 x 60	8.27 x 10.33 x 2	2.36	0.06	0.59	16.82	40	2.2	23.60	160	4	8.77	94.4	2691	
8 x 12	210 x 315	x 60	8.27 x 12.40 x 2	2.36	0.07	0.71	20.19	40	2.65	28.4	160	4	10.58	113.6	3230	
COLOURS	ITEM NO. 8X4	ITEM NO. 82	X6 ITEM NO. 8X10	ITE 8X1	M NO. 12		7	Star 1	1							
Charcoal	202978	202979	202976	202	2977		1	1								
Desert Buff	203055	203056	202995	202	2996	1	Sunday .	1								
Antique Brown	202984	202985	202982	202	2981			4								
Sierra Grey	202992	202993	202980	202	2991	1		1	8							
Graphite (BC only)	143582	143584	143586	143	3588			L								
Natural (BC Only)	143581	143583	143585	14	3587											

#### Specs:

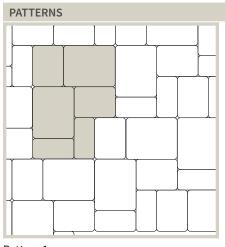
Roman 8x4 - 10 horizontal layers per pallet with 9.6 sq. ft per layer

Roman 8x6 - 10 horizontal layers per pallet with 9 sq. ft. per layer

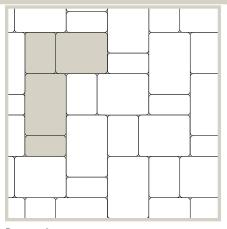
Roman 8x10 - 10 horizontal layers per pallet with 9.44 sq. ft. per layer

Roman 8x12 - 10 horizontal layers per pallet with 11.36 sq. ft. per layer

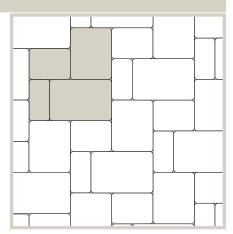
**Notes:** Roman pavers are rectangular and come in four sizes on separate pallets. They can be installed using one size only in a running bond or herringbone pattern, or they can be installed by mixing the sizes to create a random pattern. A \$35.00 returnable pallet fee will be charged to any bundle of Roman. Contact your local Barkman sales representative for further details. Special order minimum quantity is 1000 sq ft per size. When installing this product, make sure to include a 2-5mm gap between each unit. This will provide enough room for the jointing sand and make installation easier. The Unit of Measure for Roman is Each.



Pattern 1 Pieces per 100 sq. ft. 85 pieces: 8 x 10 = 50% of total area 85 pieces: 8 x 6 = 30% of total area 85 pieces: 8 x 4 = 20% of total area



Pattern 2 Pieces per 100 sq. ft. 53 pieces: 8 x 12 = 38% of total area 53 pieces: 8 x 10 = 31% of total area 53 pieces: 8 x 6 = 19% of total area 53 pieces: 8 x 4 = 12% of total area



Pattern 3 Pieces per 100 sq. ft. 53 pieces: 8 x 12 = 38% of total area 53 pieces: 8 x 10 = 31% of total area 53 pieces: 8 x 6 = 19% of total area 53 pieces: 8 x 4 = 12% of total area

### Roman Circle

			UNIT							PALLET						
DESCRIPTION		SIZE (OUTSIDE	DIAMETER X H)	FACE	AREA	HORIZ.	NO. OF	NO. OF	FACE	AREA	WEIGHT	PRICE				
		MM	IN	M2	SQ FT	LAYERS	UNITS	ROWS	M2	SQ FT	LB					
Roman Circle Bundle		3148 x 60	123.96 x 2.36	-	-	9	1	-	8.27	89.1	2607					
COLOURS	ITEM NO.															
Charcoal	203124															
Antique Brown	203126															
Sierra Grey	203125								F							
Graphite (BC only)	143592								F			田田				
Natural (BC Only)	143591															

Specs: Roman Circle has 9 horizontal layers per pallet and each layer is 9.9 sq. ft. per layer

**Notes:** Available to order in full pallets only. Due to bundle configuration, customer will receive nine starter stones. Customer is not charged for extra starter stones. To expand Roman Circle past the 10.33 ft. diameter, please refer to chart below for quantities using 8x6 Roman pavers. Additional 8x6 courses will have larger gaps between stones. A \$35.00 returnable pallet fee will be charged to any bundle of Roman Circle. Special order minimum quantity is 1000 sq ft. Contact your local Barkman sales representative for further details. When installing this product, make sure to include a 2-5mm gap between each unit. This will provide enough room for the jointing sand and make installation easier. The Unit of Measure for Roman Circle is Pallet.

COURSE		<b>ZE</b> IETER	PIECES PER COURSE	TOTAL PIECES REQUIRED
NO.	Μ	FT	6 X 8	6 X 8
8	3.57	11.71	67	67
9	3.99	13.08	75	142
10	4.41	14.46	84	226
11	4.82	15.83	92	318
12	5.25	17.21	101	419
13	5.66	18.58	109	528
14	6.08	19.96	117	645
15	7.42	21.33	126	771
16	6.92	22.71	134	905
17	7.34	24.08	142	1047
18	7.76	25.46	151	1198
19	8.18	26.83	159	1357
20	8.60	28.21	168	1525
21	9.02	29.58	176	1701
22	9.44	30.96	184	1885
23	9.85	32.33	193	2078
24	10.27	33.71	201	2279

A



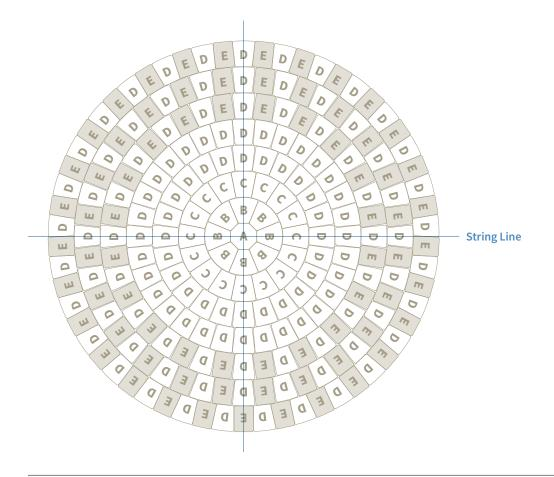






#### PAVERS 60MM

COURSE NO.	8.25" X 8.25"	8.25" X 9"	8.25" X 7.75"	8.25" X 7"	8.25" X 6.1875"
Center	1	0	0	0	0
1	0	8	0	0	0
2	0	0	16	0	0
3	0	0	0	24	0
4	0	0	0	32	0
5	0	0	0	20	20
6	0	0	0	24	24
7	0	0	0	29	29
TOTAL	9	9	18	135	81
EXTRA	8	1	2	6	8



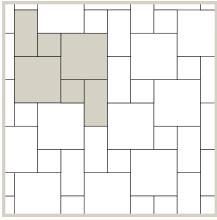
Notes: One circle bundle covers 83.86 sq ft, 10 1/3 ft in diameter. Space between rows is 2mm. Space between pavers vary from 2mm-5mm


#### Verano

		UNIT					PAL	LET				
DESCRIPTION	SIZE (L)	( W X H)	FACE AREA		WEIGHT	NO. OF	NO. OF	NO. OF	FACE	AREA	WEIGHT	PRICE
	MM	IN	M2	SQ FT	LB	HORIZONTAL LAYERS	UNITS	ROWS	M2	SQ FT	LB	
6 x 6	146.1 x 146.1 x 60	5.75 x 5.75 x 2.36	0.02	0.23	6		60	-				
12 x 6	292.1 x 146.1 x 60	11.5 x 5.75 x 2.36	0.04	0.46	13	10	60	-	8.92	96	2784	
12 x 12	292.1 x 292.1 x 60	11.5 x 11.5 x 2.36	0.09	0.92	25		60	-				
COLOURS	ITEM NO. ITEM NO NON CHA			-	L							
Sierra Grey	2031	70 Special	order	1								
Charcoal	2231	56 Special	order	t	1							
				1. 14	1							

**Notes:** Each bundle contains 96 sq. ft. with all three sizes combined. Available to order in full pallets only. Verano is a non-tumbled paver with smooth face. A \$35.00 returnable pallet fee will be charged to any bundle of Verano. Special order minimum quantity is 1000 sq ft. Contact your local Barkman sales representative for further details. The non-chamfer Verano paver is a special order option that is ideal for American/Candian Disability Act (ADA/CDA) compliance. For more information, ask your local sales representative. The Unit of Measure for Verano is Layer.

PATTERNS





Pattern 1

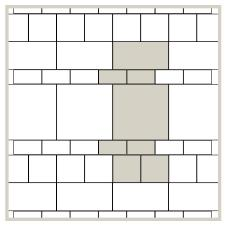
Pattern 2

## Broadway 65mm

				UNIT					PALLET				
DESCRIPTION		SIZE (	LXWXH)			AREA	WEIGHT	NO. OF	NO. 0F	FACE	AREA	WEIGHT	PRICE
		MM		IN	M2	SQ FT	LB	HORIZONTAL LAYERS	UNITS	M2	SQ FT	LB	1
300 x 150 x 65	300	) x 150 x 65	11.81 x	5.91 x 2.56	0.04	0.48	14.88	10	240	10.8	115.2	3570	
300 x 300 x 65*	300	) x 300 x 65	11.81 x 1	.1.81 x 2.56	0.09	0.97	29.75	10	90	8.10	87.3	2678	
600 x 300 x 65	600	) x 300 x 65	23.62 x 1	1.81 x 2.56	0.18	1.94	59.50	10	60	10.80	116.4	3570	
600 x 600 x 65	600	) x 600 x 65	23.62 x 2	3.62 x 2.56	0.36	3.87	119	10	20	7.20	77.4	2380	
COLOURS FACE MIX	ITEM NO. 300 x 150	ITEM NO. 300 X 300	ITEM NO. 600 X 300	ITEM NO. 600 X 600									
Natural	234990	234989	234988	234987									
Ash	241040	241041	241042	242636									
Charcoal	234994	234993	234992	234991									
Sterling	234998	234997	234996	234995									
Sandstone	241043	241044	241045	241046	-								
Amber	239853	239852	239851	239850		Transfer Transfer							
Quartz	236645	236644	236642	236643									
Sierra Grey (BC only)	143649	143650	143651	143652									
Graphite (BC only)	143653	143654	143655	143656									

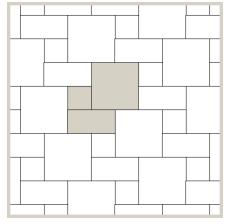
**Notes:** For over 50 Broadway design patterns, please visit our website. Available to order in full pallets only. A \$35.00 returnable pallet fee will be charged to any bundle. Special order minimum quantity is 1000 sq ft per size. Broadway 300 x 300 x 65mm can be used as Stepping Stones. The Unit of Measure for Broadway 65mm is Each.

#### PATTERNS




#### Pattern 1

Pieces per 100 sqft (4) 300 x 150 = 20%, 42 pcs (2) 300 x 300 = 20%, 21 pcs (1) 600 x 300 = 20%, 10 pcs (1) 600 x 600 = 40%, 10 pcs



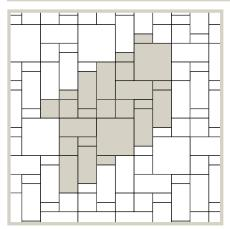
 $\begin{array}{l} Pattern 2 \\ Pieces per 100 sqft \\ (1) 300 \times 300 = 14\%, 15 pcs \\ (1) 600 \times 300 = 29\%, 15 pcs \\ (1) 600 \times 600 = 57\%, 15 pcs \end{array}$ 



Pattern 3A Pieces per 100 Sqft 300 x 300 = 54%, 56 pcs 300 x 150 = 46%, 126 pcs

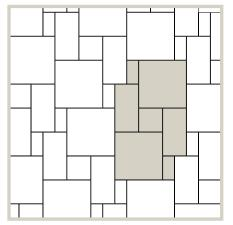
## Broadway 65mm

#### PATTERNS



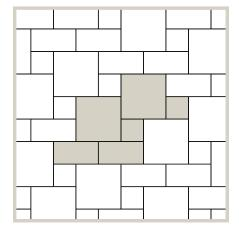


Pieces per 100 sqft (8) 300 x 150 = 12%, 24 pcs (6) 300 x 300 = 18%, 18 pcs (8) 600 x 300 = 47%, 24 pcs (2) 600 x 600 = 23%, 6 pcs

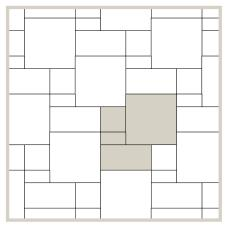


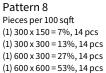
#### Pattern 7

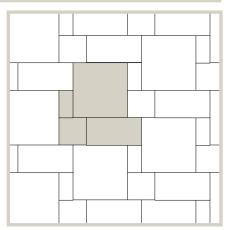
Pieces per 100 sqft (2) 300 x 150 = 7%, 15 pcs (1) 300 x 300 = 7%, 7 pcs (2) 600 x 300 = 29%, 15 pcs (2) 600 x 600 = 57%, 15 pcs



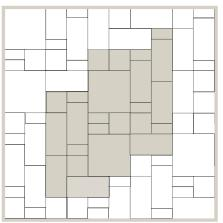
Pattern 5 Pieces per 100 sqft (1) 300 x 300 = 14%, 15 pcs (1) 600 x 300 = 29%, 15 pcs (1) 600 x 600 = 57%, 15 pcs







Pattern 6 Pieces per 100 sqft (1) 300 x 150 = 7%, 14 pcs (1) 300 x 300 = 13%, 14 pcs (1) 600 x 300 = 27%, 14 pcs (1) 600 x 600 = 53%, 14 pcs



Pattern 9

Pieces per 100 sqft (2) 600 x 600 = 23.5%, 6 pcs (8) 600 x 300 = 47%, 24 pcs (6) 300 x 300 = 17.5%, 18 pcs (8) 300 x 150 = 12%, 24 pcs

## Fjord

		UNIT					PALLET				
DESCRIPTION	SIZE (L	XWXH)	FACE	AREA	WEIGHT	NO. OF	NO. OF	FACE	AREA	WEIGHT	PRICE
	MM	IN	M2	SQ FT	LB	HORIZONTAL LAYERS	UNITS	M2	SQ FT	LB	
300 x 300	300 x 300 x 65	11.81 x 11.81 x 2.56	0.09	0.97	29.75	10	60	5.4	58.2	1785	
600 x 300	600 x 300 x 65	23.62 x 11.81 x 2.56	0.18	1.94	59.50	10	30	5.4	58.2	1785	
600 x 600	600 x 600 x 65	23.62 x 23.62 x 2.56	0.36	3.87	119	10	20	7.2	77.4	2380	

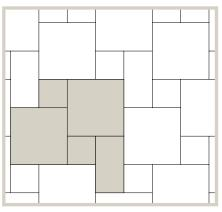
COLOURS FACE MIX	ITEM NO. 300 X 300	ITEM NO. 600 x 300	ITEM NO. 600 X 600
Glacier	242344	242346	242350
Bedrock	242345	242347	242351



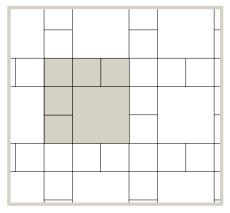


Notes: Available to order in full pallets only. A \$35.00 returnable pallet fee will be charged to any bundle. The Unit of Measure for Fjord is Each.

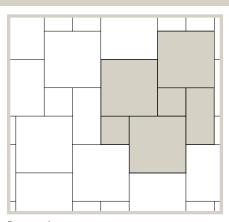
#### PATTERNS



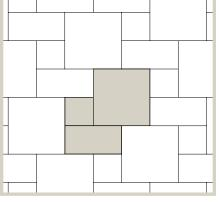
Pattern 1 Pieces per 100 sqft (2) 300 x 300 = 26.67%, 18 pcs (1) 300 x 600 = 20%, 9 pcs (2) 600 x 600 = 53.33%, 18 pcs



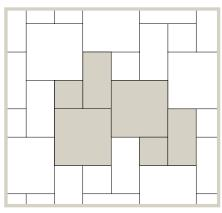
Pattern 4 Pieces per 100 sqft (1) 300 x 300 = 71.43%, 58 pcs (5) 600 x 600 = 28.57%, 12 pcs



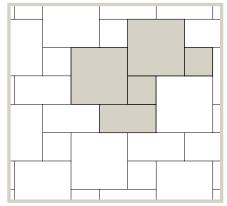
Pattern 2 Pieces per 100 sqft (2) 300 x 300 = 21.05%, 13 pcs (1) 300 x 600 =15.79%, 7 pcs (3) 600 x 600 = 63.16%, 20 pcs



Pattern 5 Pieces per 100 sqft (1) 300 x 300 = 22.22%, 15 pcs (1) 300 x 600 = 33.33%, 15 pcs (1) 600 x 600 = 44.44%, 15 pcs



Pattern 3 Pieces per 100 sqft (2) 300 x 300 = 22.22%, 15 pcs (2) 300 x 600 = 33.33%, 15 pcs (2) 600 x 600 = 44.44%, 15 pcs




Pattern 6 Pieces per 100 sqft (2) 300 x 300 = 22.22%, 15 pcs (2) 300 x 600 = 33.33%, 15 pcs (2) 600 x 600 = 44.44%, 15 pcs

## Hexagon 65mm New

		UNIT				P/	ALLET RO	W			PALLET			
DESCRIPTION	SIZE (L)	( W X H)	FACE	AREA	WEIGHT	NO. OF	FACE	AREA	NO. 0F	NO. 0F	FACE	AREA	WEIGHT	PRICE
	MM	IN	M2	SQ FT	LB	UNITS	M2	SQ FT	UNITS	ROWS	M2	SQ FT	LB	
225 x 195 x 65	225 x 195 x 65	8.86 x 7.68 x 2.56	0.033	0.35	11.00	18	0.58	6.28	180	10	5.83	62.77	2028	
COLOURS	ITEM NO.													
Ash	143571			1			$\perp$							
Charcoal	143570				$\checkmark$	$\checkmark$								
Natural	143569													
					$\searrow$		Ť							

Notes: Hexagon 65mm uses the same spaces and chamfer as Broadway 65mm so it works well with each other. It's available to order in full pallets only. A \$35 returnable pallet fee will be charged to any bundle. The unit of measure for Hexagon 65mm is each.

#### PATTERNS



Pattern 1 287 pieces per 100 sq. ft.

## Boardwalk


		UNIT					PAL	LET			
DESCRIPTION	SIZE (L	X W X H)	FACE	AREA	WEIGHT	NO. OF	NO. OF	NO. OF	FACE AREA	WEIGHT	PRICE
	MM	IN	M2	SQ FT	LB	HORIZONTAL LAYERS	UNITS	ROWS	M2 SQ FT	LB	
14 x 4.5	362 x 119 x 80	14.25 x 4.69 x 3.15	0.04	0.44	17.17		28	-			
14 x 3	362 x 89 x 80	14.25 x 3.50 x 3.15	0.03	0.32	13.15			-			
12.5 x 4.5	322 x 119 x 80	12.68 x 4.69 x 3.15	0.04	0.39	15.69		28	-			
12.5 x 3	322 x 89 x 80	12.68 x 3.50 x 3.15	0.03	0.29	11.70	7	28	-	7.00 75.74	2710	
11 x 4.5	282 x 119 x 80	11.10 x 4.69 x 3.15	0.03	0.34	13.76	1	28	-	7.06 75.74	2719	
11 x 3	282 x 89 x 80	11.10 x 3.50 x 3.15	0.02	0.25	10.26		28	-			
9 x 4.5	242 x 119 x 80	9.53 x 4.69 x 3.15	0.03	0.29	11.82		28	-			
9 x 3	242 x 89 x 80	9.53 x 3.50 x 3.15	0.02	0.21	8.82	3.82		-			
COLOURS	ITEM NO.				min in						

COLOURS Special Order



**Notes:** Each bundle contains 76 sq. ft. between the eight sizes. Recommended to use **Paver Saver Mat (103164)** between the plate compactor and surface. Boardwalk is compatible with some machine paver laying systems. Boardwalk can also be installed as a permeable paver. Available to order in full pallets only. Recommended to use Polybind Complete G2 Polymeric Sand for commercial applications if not using for permeable. A \$35.00 returnable pallet fee will be charged to any bundle of Boardwalk. Special order minimum quantity is 1000 sq ft. Contact your local Barkman sales representative for further details. Product designed to be installed in a running bond pattern. The Unit of Measure for Boardwalk is Layer.

#### PATTERNS




\_

## Cobble

		UNIT					PAL	LET				
DESCRIPTION	SIZE (L	X W X H)	FACE	AREA	WEIGHT	NO. OF	NO. OF	NO. 0F	FACE	AREA	WEIGHT	PRICE
	MM	IN	M2	SQ FT	LB	HORIZONTAL LAYERS	UNITS	ROWS	M2	SQ FT	LB	
7 x 6	180 x 150 x 80	7.09 x 5.91 x 3.15	0.03	0.29	-		56	-				
9 x 6	220 x 150 x 80	8.66 x 5.91 x 3.15	0.03	0.35	-	7	56	-	7.99	86.8	2870	
10 x 6	260 x 150 x 80	10.24 x 5.91 x 3.15	0.04	0.40	-	I		-	1.99	00.0	2870	
12 x 6	300 x 150 x 80	11.81 x 5.91 x 3.15	0.04	0.45	-		56	-				
COLOURS	ITEM NO.			531								
Charcoal	242306			7 / 1	F	Z						

Notes: Each pallet contains seven layers with four different sizes. Recommended to use Paver Saver Mat (103164) between plate compactor and surface. This product is laid completely random within a running bond pattern. Recommended to use Polybind Complete G2 Polymeric Sand for commercial applications that are not permeable. Available to order in full pallets only. A \$35.00 returnable pallet fee will be charged to any bundle of Cobble. Special order minimum quantity is 1000 sq ft. Contact your local Barkman sales representative for further details. The Unit of Measure for Cobble is Layer.

#### PATTERNS



Running Bond 1


## Holland 80mm


		UNIT				P/	ALLET RO	W			PALLET			
DESCRIPTION	SIZE (L)	(WXH)	FACE	AREA	WEIGHT	NO. 0F	FACE	AREA	NO. 0F	NO. OF	FACE	AREA	WEIGHT	PRICE
	MM	IN	M2	SQ FT	LB	UNITS	M2	SQ FT	UNITS	ROWS	M2	SQ FT	LB	
Holland 80mm	210 x 105 x 80	8.27 x 4.13 x 3.15	0.02	0.24	9.3	64	1.41	15.36	320	5	7.15	76.8	2976	
COLOURS	ITEM NO.				L		1							
Charcoal	202752			7	1	I								

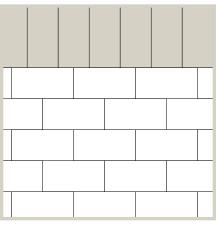
Specs: Holland has 8 horizontal layers per pallet and each layer is 9.6 sq. ft. per layer

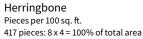
**Notes:** Recommended to use Polybind Complete G2 Polymeric Sand for commercial applications. See Holland on page 7 for patterns. A \$35.00 returnable pallet fee will be charged to any bundle of Holland 8CM. Special order minimum quantity is 1000 sq ft. Contact your local Barkman sales representative for further details. The Unit of Measure for Holland 80mm is Each.












Sailor Course

Running Bond 1 Pieces per 100 sq. ft. 417 pieces: 8 x 4 = 100% of total area



Parquet Pieces per 100 sq. ft. 417 pieces: 8 x 4 = 100% of total area

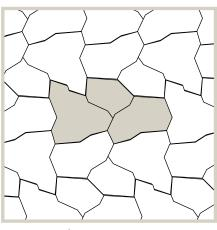
Soldier Course

## Mesa Flagstone

		UNIT					PAL	LET				
DESCRIPTION	SIZE (L)	X W X H)	FACE	AREA	WEIGHT	NO. OF	NO. OF	NO. OF	FACE	AREA	WEIGHT	PRICE
	MM	IN	M2	SQ FT	LB	HORIZONTAL LAYERS	UNITS	ROWS	M2	SQ FT	LB	
Mesa Flagstone	613.3 x 330.8 x 80	24.14 x 13.02 x 3.15	0.15	1.62	58	8	48	-	7.2	77.76	2784	
COLOURS	ITEM NO.											
Sierra Grey	241646											
Sterling	241648											
				1	1							
					ITT							

**Notes:** Available to order in full pallets only. Recommended to use **Paver Saver Mat (103164)** between plate compactor and paver surface. Recommended to use Alliance Polybind Complete G2 sand to accommodate the false joints. A \$35.00 returnable pallet fee will be charged to any bundle of Mesa Flagstone. Special order minimum quantity is 1000 sq ft. Contact your local Barkman sales representative for further details. The Unit of Mesaure for Mesa Flagstone is Each.

#### PATTERNS



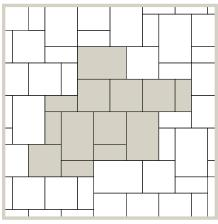
Pieces per 100 sqft 62 pieces Mesa Flagstone = 100% of total area,

#### Navarro

		UNIT					PAL	LET				
DESCRIPTION	SIZE (L	X W X H)	FACE	AREA	WEIGHT	NO. OF	NO. OF	NO. OF	FACE	AREA	WEIGHT	PRICE
	MM	IN	M2	SQ FT	LB	HORIZONTAL LAYERS	UNITS	ROWS	M2	SQ FT	LB	
12 x 6	306 x 153 x 80	12.05 x 6.02 x 3.15	0.05	0.5	19		35	-				
12 x 12	306 x 306 x 80	12.05 x 12.05 x 3.15	0.09	1	38	7	35	-	7.80	84	3100	
12 x 18	306 x 459 x 80	12.05 x 18.07 x 3.15	0.14	1.50	57		21	-				
COLOURS	ITEM NO.				11	~ /						
Sierra Grey	202719			100 00								
Charcoal	242303			6								
						1 1 1						
				T		22111						
			A Star	ALC: NO	Part Friday							

**Notes:** Available to order in full pallets only. Each bundle contains 84 sq. ft. between the three sizes. Recommended to use **Paver Saver Mat (103164)** between plate compactor and surface. Recommended to use Polybind Complete G2 Polymeric Sand for commercial applications. A \$35.00 returnable pallet fee will be charged to any bundle of Navarro. Special order minimum quantity is 1000 sq ft. Contact your local Barkman sales representative for further details. The Unit of Measure for Navarro is Layer.

#### PATTERNS



Pattern 3

## Broadway, Planks and Contour 100mm

		UNIT					PAL	LET				
DESCRIPTION	SIZE (	L X W X H)	FACE	AREA	WEIGHT	NO. OF	NO. OF	NO. OF	FACE	AREA	WEIGHT	PRICE
	MM	IN	M2	SQ FT	LB	HORIZONTAL LAYERS	UNITS	ROWS	M2	SQ FT	LB	
BROADWAY 100MM												
300 x 150 x 100	300 x 150 x 100	11.81 x 5.91 x 3.94	0.04	0.48	22.88	6	144	-	6.42	69.12	3295	
300 x 300 x 100	300 x 300 x 100	11.81 x 11.81 x 3.94	0.09	0.97	45.76	6	72	-	6.48	69.84	3295	
600 x 300 x 100	600 x 300 x 100	23.62 x 11.81 x 3.94	0.18	1.94	91.53	6	36	-	6.48	69.84	3295	
900 x 450 x 100*	900 x 450 x 100	35.43 x 17.72 x 3.94	0.4	4.36	205.94	6	12	-	4.86	52.32	2471	
900 x 900 x 100*	900 x 900 x 100	35.43 x 35.43 x 3.94	0.81	8.72	411.87	6	6	-	4.86	52.32	2471	
BROADWAY PLANKS 100MM												
451 x 76 x 100	451 x 76 x 100	17.76 x 2.99 x 3.94	0.03	0.37	17.43	6	132	-	4.53	48.84	2301	
400 x 100 x 100	400 x 100 x 100	15.75 x 3.94 x 3.94	0.04	0.43	20.34	6	144	-	5.75	61.92	2929	
600 x 150 x 100	600 x 150 x 100	23.62 x 5.91 x 3.94	0.09	0.97	45.76	6	72	-	6.48	69.84	3295	
BROADWAY CONTOUR	100MM NEW											
451 x 76 x 100	451 x 76 x 100	17.76 x 2.99 x 3.94	0.03	0.37	17.43	6	132	-	4.53	48.84	2301	
400 x 100 x 100	400 x 100 x 100	15.75 x 3.94 x 3.94	0.04	0.43	20.34	6	144	-	5.75	61.92	2929	
600 x 150 x 100	600 x 150 x 100	23.62 x 5.91 x 3.94	0.09	0.97	45.76	6	72	-	6.48	69.84	3295	
600 x 300 x 100	600 x 300 x 100	23.62 x 11.81 x 3.94	0.18	1.94	91.53	6	36	-	6.48	69.84	3295	

COLOURS	ITEM NO. 300X150	ITEM NO 300X300	ITEM NO 600X300	ITEM NO 900X450*	ITEM NO 900X900*	ITEM NO. 451X76	<b>ITEM NO</b> 100X400	ITEM NO 150X600
FACE MIX								
Natural				235319	235320			
Ash				241475	241476			
Charcoal				235313	235314			
Sterling	241810	235323	235324	235325	235326	235321	239914	239915
Amber	241814	239856	239857	239858	239859	239854	239920	239921
Quartz	241812	236658	236659	236660	236661	236656	239916	239917
THRU MIX								
Natural	241798	202852	202853			214576	239924	239925
Ash	241806	223059	223060			214573	241477	241478
Charcoal	241797	213183	212503			214570	239922	239923
BROADWAY COM	ITOUR - SPEC	IAL ORDER						
Natural			143558-SO			143561-SO	143552-SO	143555-SO
Ash			143560-SO			143563-SO	143554-SO	143557-SO
Charcoal			143559-SO			143562-SO	143553-SO	143556-SO
Sterling			143724-SO			143725-SO	143722-SO	143723-SO

**Notes:** For over 50 Broadway Paver Patterns please visit our website. Available to order in full pallets only. Recommended to use Polybind Complete G2 Polymeric Sand for commercial application. A \$35.00 returnable pallet fee will be charged to any bundle of Broadway. Special order minimum quantity is 1000 sq ft per size. \*900 x 450 x 100mm and 900 x 900 x 100mm are special order items only. Contact your local Barkman sales representative for further details. The Unit of Measure for Broadway, Planks and Contour 100mm is Each. Broadway Contour 100mm is a special order product. This new product features a striated texture that's slip-resistant and adds a striking accent to any given space.










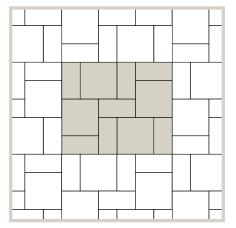
## Broadway, Planks and Contour 100mm

#### PATTERNS

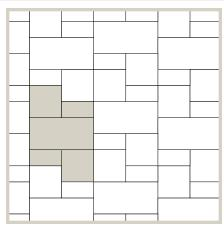


Pattern 1 Pieces per 100 Sqft (6) 150 x 300 = 50%, 102 pcs

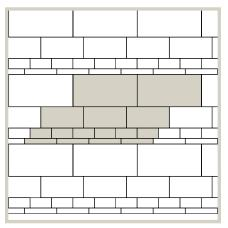
(1) 300 x 300 = 17%, 17 pcs (1) 600 x 300 = 33%, 17 pcs



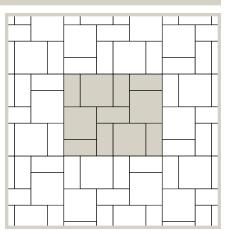
Pattern 4 Pieces per 100 Sqft (1) 900 x 900 = 50%, 6 pcs (2) 900 x 450 = 50%, 12 pcs




 $\begin{array}{l} \mbox{Pattern 2} \\ \mbox{Pieces per 100 Sqft} \\ \mbox{(2) 150 x 300 = 20\%, 42 pcs} \\ \mbox{(1) 300 x 300 = 40\%, 42 pcs} \\ \mbox{(1) 600 x 300 = 40\%, 21 pcs} \end{array}$ 




Pattern 5 Pieces per 100 Sqft (2) 900 x 450 = 46%, 12 pcs (3) 600 x 300 = 31%, 12 pcs (6) 300 x 150 = 15%, 36 pcs (4) 451 x 76 = 8%, 24 pcs



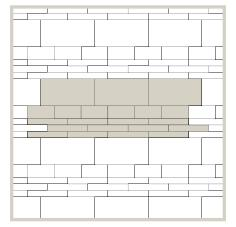
Pattern 3 Pieces per 100 Sqft 300 x 300 = 54%, 56 pcs 300 x 150 = 46%, 126 pcs



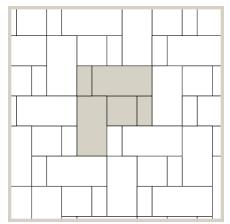
Pattern 6 Pieces per 100 Sqft (1) 150 x 300 = 14%, 29 pcs (1) 300 x 300 = 29%, 29 pcs (1) 600 x 300 = 57%, 29 pcs




Pattern 7 Pieces per 100 Sqft (2) 300 x 150 = 16.5%, 34 pcs (1) 300 x 300 = 16.5%, 17 pcs (2) 600 x 300 = 67%, 34 pcs



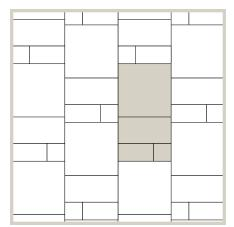
Pattern 10 Pieces per 100 Sqft (3) 600 x 300 = 44.2%, 24 pcs (6) 300 x 150 = 22%, 48 pcs (12) 451 x 76 = 33.8%, 96 pcs



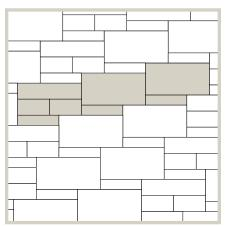
Pattern 8 Pieces per 100 Sqft (2) 300 x 150 = 16.5%, 34 pcs (1) 300 x 300 = 16.5%, 17 pcs (2) 600 x 300 = 67%, 34 pcs



Pattern 11 Pieces per 100 Sqft (6) 600 x 150 = 46%, 48 pcs (9) 400 x 100 = 30.6%, 72 pcs (8) 451 x 76 = 23.4%, 64 pcs



Pattern 9 Pieces per 100 Sqft (1) 900 x 900 = 54%, 7 pcs (1) 900 x 450 = 27%, 7 pcs (1) 600 x 300 = 13%, 7 pcs (1) 300 x 300 = 6%, 7 pcs



Pattern 12 Pieces per 100 Sqft (2) 600 x 300 = 54.7%, 28 pcs (1) 600 x 150 = 13.7%, 14 pcs (3) 400 x 100 = 18.1%, 42 pcs (2) 300 x 150 = 13.5%, 28 pcs

#### Colonial Eco

		UNIT				PA	ALLET RO	W			PALLET			
DESCRIPTION	SIZE (L	X W X H)	FACE	AREA	WEIGHT	NO. OF	FACE	AREA	NO. OF	NO. OF	FACE	AREA	WEIGHT	PRICE
	MM	IN	M2	SQ FT	LB	UNITS	M2	SQ FT	UNITS	ROWS	M2	SQ FT	LB	
Colonial Eco	157 x 157 x 80	6.18 x 6.18 x 3.15	0.03	0.27	9	40	0.99	10.61	280	7	7.02	75.6	2451	
COLOURS	ITEM NO.													
Special order	-							L						

Specs: Colonial Eco has 8 horizontal layers per pallet and each layer is 9.45 sq. ft. per layer

**Notes:** This is a non-stocking item, special order only. Please contact Barkman for colour availability. A \$35.00 returnable pallet fee will be charged to any bundle of Colonial Eco. Special order minimum quantity is 1000 sq ft. Contact your local Barkman sales representative for further details. The Unit of Measure for Colonial Eco is Each.

## Holland Eco

		UNIT				P	ALLET RO	W			PALLET			
DESCRIPTION	SIZE (L	XWXH)	FACE	AREA	WEIGHT	NO. 0F	FACE	AREA	NO. 0F	NO. OF	FACE	AREA	WEIGHT	PRICE
	MM	IN	M2	SQ FT	LB	UNITS	M2	SQ FT	UNITS	ROWS	M2	SQ FT	LB	
Holland Eco	210 x 105 x 80	8.27 x 4.13 x 3.15	0.02	0.24	9.05	-	-	-	320 full	-	7.13	76.8	2918	
									64 half					
COLOURS	ITEM NO.					•								
Special order	-													
							1							
						1								
							i							

Specs: Holland Eco has 8 horizontal layers per pallet and each layer is 9.6 sq. ft. per layer

**Notes:** This is a non-stocking item, special order only. Please contact Barkman for colour availability. Each pallet contains 320 full pieces and 64 half pieces. The 64 half stones included in each pallet is not charged. See Holland on page 9 for patterns. A \$35.00 returnable pallet fee will be charged to any bundle of Holland Eco. Special order minimum quantity is 1000 sq ft. Contact your local Barkman sales representative for further details. The Unit of Measure for Holland Eco is Layer.

## Turfstone Eco

		UNIT				PA	LLET RO	W			PALLET			
DESCRIPTION	SIZE (L	X W X H)	FACE	AREA	WEIGHT	NO. OF	FACE	AREA	NO. OF	NO. OF	FACE	AREA	WEIGHT	PRICE
	MM	IN	M2	SQ FT	LB	UNITS	M2	SQ FT	UNITS	ROWS	M2	SQ FT	LB	
Turfstone Eco	599 x 399 x 80	23.58 x 15.71 x 3.15	0.24	2.56	64.5	16	3.84	40.96	32	2	7.62	81.92	2064	
COLOURS	ITEM NO.													
Natural	202846													

Specs: Turfstone Eco has 8 horizontal layers per pallet and each layer is 10.24 sq. ft. per layer

**Notes:** A \$35.00 returnable pallet fee will be charged to any bundle of Turfstone Eco. Contact your local Barkman sales representative for further details. The Unit of Measure for Turfstone Eco is Each.

## Paver Material Requirements

#### 1) EXCAVATION DEPTH

MATERIAL	FOR PEDEST	RIAN TRAFFIC	FOR LIGHT VEHI	CULAR TRAFFIC
	MM	IN	MM	IN
Pavers	60	2.36	60	2.36
Sand	25.4	1	25.4	1
Gravel Base	102-152	4-6	203-305	8-12
Total Excavation Depth	178-229	7–9	279-381	11–15

Gravel base: Use minimum depths in a well-drained area or undisturbed soil. Use maximum depths in poorly drained area or distributed soil. 0.5" less is required to compensate compacting of pavers. If soil is saturated more than 50% of the time, filter fabric and extra base should be used.

When installing thicker pavers add equivalent total excavation depth. Note that not all 60mm pavers are suitable for vehicular traffic.

2) BASE MATERIAL								
Granular Base								
WIDTH		LENGTH		BASE DEPTH				MATERIAL REQUIRED
m	Х	m	х	m ÷ 0.3048	÷	0.6858	=	m <sup>3</sup>
ft	х	ft	х	ft ÷ 12	÷	27	=	cu yd
Bedding Sand								
WIDTH			LENGTH					MATERIAL REQUIRED
m	3	Х	m	Х	0.0255		=	m <sup>3</sup>
ft	3	x	ft	Х	0.0031		=	cu yd
3) EDGING								
Edging								
LENGTH OF EDG	E							SNAP EDGE
m		÷		2.4384		=		No. of Pieces
ft	_	÷		8		=		No. of Pieces
Spikes								
LENGTH OF EDG	E							SPIKES
m		÷		3.2808		=		No. of Spikes
ft		Х		1		=		No. of Spikes

## SLABS

From the rustic wood grains of Bridgewood to the bold colours and textures of Lexington, Barkman offers a wide variety of slabs to suit any architectural style.

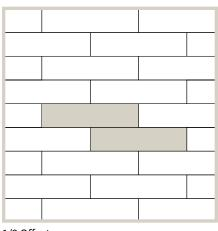
26


### Arborwood

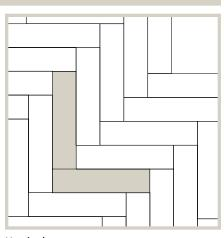
		UNIT					PALLET				
DESCRIPTION	SIZE (L	XWXH)	FACE	AREA	WEIGHT	NO. OF	NO. 0F	FACE	AREA	WEIGHT	PRICE
	MM	IN	M2	SQ FT	LB	HORIZONTAL LAYERS	UNITS	M2	SQ FT	LB	
Arborwood	800 x 200 x 60	31.5 x 7.87 x 2.36	0.16	1.72	48.83	10	50	8	86.11	2441	
COLOURS	ITEM NO.		)			ll.					
Kodiak Brown	138915		311	K							
Timber Wolf Grey	138916		(All)			2					
					6-11/1	R.					
					$\times$						
			() ×								
					El 13	Q.					
			211/01		9/20/11/15/00						

**Notes:** Available to order in full pallets only. A \$35.00 returnable pallet fee will be charged to any bundle of Arborwood. When installing this product, make sure to include a 2-5mm gap between each unit. This will provide enough room for the jointing sand and make installation easier. The Unit of Measure for Arborwood is Each.

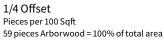
#### PATTERNS







1/2 Offset Pieces per 100 Sqft 59 pieces Arborwood = 100% of total area



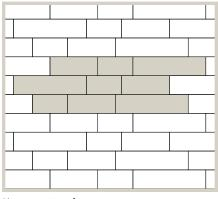
Herringbone Pieces per 100 Sqft 59 pieces Arborwood = 100% of total area

## Bridgewood

					UNIT				PALLET					
DESCRIPTION			SIZE (L X	WXH)		FACE	AREA	WEIGHT	NO. 0F	NO. OF	FACE	AREA	WEIGHT	PRICE
		MM			IN	M2	SQ FT	LB	UNITS	ROWS	M2	SQ FT	LB	
17 x 10		440 x 25	0 x 51	17.3	2 x 9.84 x 2	0.11	1.18	28.5	40	-	4.39	47.2	1140	
23 x 10		595 x 25	0 x 51	23.4	3 x 9.84 x 2	0.15	1.6	38.5	20	-	2.97	32	770	
35 x 10		890 x 25	0 x 51	35.0	4 x 9.84 x 2	0.22	2.39	58	20	-	4.45	47.9	1160	
ITEM NO														
COLOURS	ITEM NO. 17X10	ITEM NO. 23X10	ITEM NO. 35X10											
Cedar Brown	114278	114280	114282											
Weathered Grey	114277	114279	114281											

**Notes:** Available to order in full pallets. Bridgewood should incorporate a 1/8" to 1/4" (3mm to 6mm) gap between each plank. Plank thicknesses will vary; this is intentional to replicate real planks. Can be laid with all three sizes, or a selection of one or two at any size in a running bond pattern. To achieve the most desired look, Bridgewood is intended to be laid in all three sizes with a 1:1:1 ratio. To calculate number of pieces, Area / 5.17 = how many pieces required. A \$35.00 returnable pallet fee will be charged to any bundle of Bridgewood. The Unit of measure for Bridgewood is Each.

#### PATTERNS



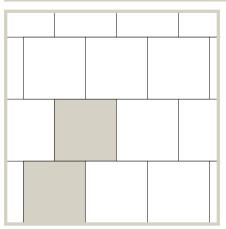
Pieces per 100 sq. ft. 20 pieces: 17 x 10 = 23% of total area 20 pieces: 24 x 10 = 31% of total area 20 pieces: 35 x 10 = 46% of total area

## Brookside


SIZE (L X MM	W X H) IN	FACE / M2	AREA	WEIGHT	NO OF	NO. OF	EVCE		WEIGUT	DDIOT
	IN	M2			110. 01	NU. UF			WEIGHT	PRICE
		IVIZ	SQ FT	LB	HORIZONTAL LAYERS	UNITS	M2	SQ FT	LB	
00 x 400 x 50	15.75 x 15.75 x 1.97	0.16	1.72	40.68	7	42	6.72	72.33	1709	
00 x 600 x 50	15.75 x 23.62 x 1.97	0.24	2.58	61.02	10	40	9.60	103.33	2441	
NO. 16X16	ITEM NO. 16X24									
705	123709									
707	123710		2							
708	123711			1	1					
0 N 7(	0 x 600 x 50 <b>0. 16X16</b> 05 07	0 x 600 x 50         15.75 x 23.62 x 1.97           ID. 16X16         ITEM NO. 16X24           05         123709           07         123710	0 x 600 x 50         15.75 x 23.62 x 1.97         0.24           ID. 16X16         ITEM NO. 16X24           05         123709           07         123710	0 x 600 x 50         15.75 x 23.62 x 1.97         0.24         2.58           ID. 16X16         ITEM ND. 16X24         123709         123710         123710	0 x 600 x 50         15.75 x 23.62 x 1.97         0.24         2.58         61.02           ID. 16X16         ITEM ND. 16X24           05         123709           07         123710	0 x 100 x 50     15.15 x 12.15 x 12.17     0.13     1.12     10.16       10 x 600 x 50     15.75 x 23.62 x 1.97     0.24     2.58     61.02     10       10 16X16     ITEM NO. 16X24     123709     123710     123710     10	ID: 16X16     ITEM NO. 16X24       05     123709       07     123710	Image: Construction of the state of the	0 x 100 x 50     15.75 x 23.62 x 1.97     0.24     2.58     61.02     10     40     9.60     103.33       10. 16X16     ITEM NO. 16X24       05     123709       07     123710	0x 400 x 50       15.75 x 23.62 x 1.97       0.24       2.58       61.02       10       40       9.60       103.33       2441         10. 16X16       ITEM NO. 16X24         05       123709         07       123710

**Notes:** Available to order in full pallets only. A \$35.00 returnable pallet fee will be charged to any bundle of Brookside. When installing this product, make sure to include a 2–5mm gap between each unit. This will provide enough room for the jointing sand and make installation easier. The Unit of measure for Bridgewood is Each.

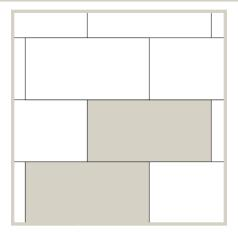




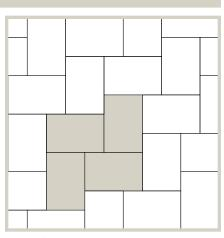
Running Bond 1 Pieces per 100 sq. ft. 59 pieces: 16 x 16 = 100% of total area



Pattern 1 Pieces per 100 sq. ft. 15 pieces: 16 x 16 = 25% of total area 29 pieces: 16 x 24 = 75% of total area



Running Bond 2 Pieces per 100 sq. ft. 39 pieces: 16 x 24 = 100% of total area



Herringbone Pieces per 100 sq. ft. 39 pieces: 16 x 24 = 100% of total area

## Diamond Face

		UNIT					PALLET				
DESCRIPTION	SIZE (	L X W X H)	FACE	AREA	WEIGHT	NO. OF	NO. OF	FACE	AREA	WEIGHT	PRICE
	MM	IN	M2	SQ FT	LB	HORIZONTAL LAYERS	UNITS	M2	SQ FT	LB	
18 x 18	457 x 457 x 51	18 x 18 x 2	0.21	2.25	53.95	10	40	8.35	89.92	2158	
24 x 24	610 x 610 x 51	24 x 24 x 2	0.37	4	96.13	10	20	7.44	80	1923	
24 x 30	610 x 762 x 51	24 x 30 x 2	0.46	5	120.08	10	20	9.30	100.07	2402	
COLOURS		EM NO.ITEM NO.4X2424X30									
Natural	140159 14	40158 140157									
			1								

**Notes:** Available to order in full bundles only. A \$35.00 returnable pallet fee will be charged to any bundle of Diamond Face. When installing this product, make sure to include a 2-5mm gap between each unit. This will provide enough room for the jointing sand and make installation easier. The Unit of Measure for Diamond Face is Each.

## Footing Pads

				UNIT									
DESCRIPTION			SIZE (LXW	/ X H)	FACE	AREA	WEIGHT	NO. OF	NO. OF	FACE	AREA	WEIGHT	PRICE
		MM		IN	M2	SQ FT	LB	HORIZONTAL LAYERS	UNITS	M2	SQ FT	LB	
12 x 12 x 4		305 x 305 x	102	12 x 12 x 4	-	-	49	5	60	-	-	2940	
18 x 18 x 4		457 x 457 x	102	18 x 18 x 4	-	-	113	6	24	-	-	2712	
18 x 18 x 6		457 x 457 x .	152	18 x 18 x 6	-	-	164	5	20	-	-	3280	
24 x 24 x 6		610 x 610 x	152	24 x 24 x 6	-	-	290	4	8	-	-	2320	
COLOURS	ITEM NO. 12X12X4	ITEM NO. 18X18X4	ITEM NO. 18X18X6				-						
Natural	105895	105899	105900	105906			d Para						н


**Notes:** Indent for post T slot on 12" x 12" x 4" and 18" x 18" x 4" is 1". Available to order in full pallets only. A \$35.00 returnable pallet fee will be charged to any bundle of Footing Pads. The Unit of Measure for Footing Pads is Each. The Unit of Measure for Lexington is Each.

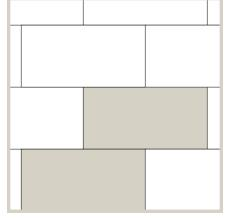
## Lexington

DESCRIPTION SIZE (LX) MM	W X H) IN	FACE	ADEA	WEIGHT						
	IN		ANLA	WEIGHT	NO. OF	NO. OF	FACE	AREA	WEIGHT	PRICE
	111	M2	SQ FT	LB	HORIZONTAL LAYERS	UNITS	M2	SQ FT	LB	
16 x 16 400 x 400 x 50	15.75 x 15.75 x 1.97	0.16	1.72	40.68	7	42	6.72	72.33	1709	
16 x 24 400 x 600 x 50	15.75 x 23.62 x 1.97	0.24	2.58	61.02	10	40	9.6	103.33	2441	
COLOURS ITEM NO. 16X16 ITEM	ITEM NO. 16X24									
Sandstone 123714 1237	717		-							
Sterling 123712 1237	715			and the second second						
Flint 123713 1237	716				•					

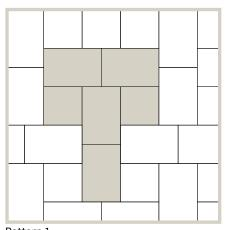
**Notes:** Available to order in full pallets only. A \$35.00 returnable pallet fee will be charged to any bundle of Lexington. When installing this product, make sure to include a 2-5mm gap between each unit. This will provide enough room for the jointing sand and make installation easier.







Running Bond 1 Pieces per 100 sq. ft. 59 pieces: 16 x 16 = 100% of total area



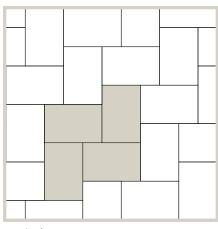
 Pattern 1

 Pieces per 100 sq. ft.

 15 pieces: 16 x 16 = 25% of total area

 29 pieces: 16 x 24 = 75% of total area

Running Bond 2 Pieces per 100 sq. ft. 39 pieces: 16 x 24 = 100% of total area



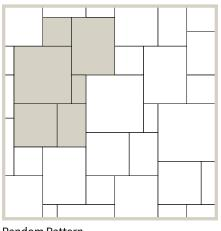
Herringbone Pieces per 100 sq. ft. 39 pieces: 16 x 24 = 100% of total area

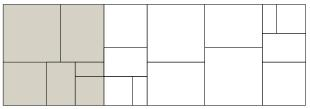
## Rosetta' Dimensional Flagstone

		UNIT					PALLET				
DESCRIPTION	SIZE (L	X W X H)	FACE	AREA	WEIGHT	NO. OF	NO. 0F	FACE	AREA	WEIGHT	PRICE
	MM	IN	M2	SQ FT	LB	HORIZONTAL LAYERS	UNITS	M2	SQ FT	LB	
12 x 6	305 x 152 x 51	12 x 6 x 2	0.05	0.5	11.99		8				
12 x 12	305 x 305 x 51	12 x 12 x 2	0.09	1	23.97		8				
12 x 18	305 x 457 x 51	12 x 18 x 2	0.14	1.5	35.95	0	8	0.10	98	2350	
18 x 18	457 x 457 x 51	18 x 18 x 2	0.21	2.25	53.96	8	8	9.10	98	2350	
18 x 24	457 x 610 x 51	18 x 24 x 2	0.28	3	71.94		8				
24 x 24	610 x 610 x 51	24 x 24 x 2	0.37	4	95.91		8				
COLOURS	ITEM NO.				- 1	-					
Fond du Lac	241426		27	5 3	F						
Copper Canyon	241425		2-		1						
Pacific Grey	241428		e un -		-5-						
Northern Charcoal	241427										
			÷:	- Chi	The						
			-		. Thereas						

**Notes:** Available to order in full pallets only. Pallet contains all slab sizes. A \$35.00 returnable pallet fee will be charged to any bundle of Dimensional Flagstone. Make sure to include a 1/4" to 3/8" (6mm to 10mm) joint gap between each unit for easier installation. There are 8 layers per pallet and one of each piece per layer. The Unit of Measure for Dimensional Flagstone is Layer.

PATTERNS





Walkway


**Random Pattern** 

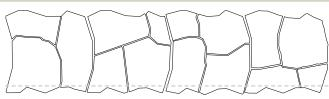
## Rosetta Grand Flagstone

		UNIT				PALLET					
DESCRIPTION	SIZE (L	X W X H)	FACE	AREA	WEIGHT	NO. OF	NO. OF	FACE	AREA	WEIGHT	PRICE
	MM	IN	M2	SQ FT	LB	HORIZONTAL LAYERS	UNITS	M2	SQ FT	LB	
Rosetta <sup>®</sup> Grand Flagstone	1067 x 965 x 51	42 x 38 x 2	-	-	-	8	24-32	8.36	90	2000	
COLOURS	ITEM NO.		and a		Ca 1 3						
Fond du Lac	241430			NAS ON	The					~	
Copper Canyon	241429		14 14		st to	$\Box$ $\subset$ $\neg$ $\langle$	$\square^{-}$	7 (	$\langle \rangle$		$\sqrt{2}$
Pacific Grey	241432		and a	11	11-4			$\frac{1}{2}$	<u> </u>		$\langle \rangle$
Northern Charcoal	241431			and and and				$\langle \langle \rangle$			
					1.2						

**Notes:** Measurements (42 x 38 x 2) based on layer configuration. Three to four pieces per layer. Eight layers per pallet, one shape per layer. Available to order in full pallets only. A \$35.00 returnable pallet fee will be charged to any bundle of Grand Flagstone. Make sure to include a 1/4" to 3/8" (6mm to 10mm) joint gap between each unit for easier installation. The Unit of Measure for Grand Flagstone is Layer.

#### PATTERNS





Walkway Optional: Trim Edges for Straight Lines

Pattern with All Four Layers

## **Stepping Stones**

		UNIT						PALLET				
DESCRIPTION	SIZE (L	XWXH)	FACE	AREA	WEIGHT		NO. OF	NO. OF	FACE	AREA	WEIGHT	PRICE
	MM	IN	M2	SQ FT	LB	HO	RIZONTAL LAYERS	UNITS	M2	SQ FT	LB	
Broadway	300 x 300 x 65	11.81 x 11.81 x 2.56	0.09	0.97	29.75		10	90	8.10	87.3	2678	
COLOURS FACE MIX	ITEM NO. 300 X 300 X 6	5										
Natural	234989											
Ash	241041											
Charcoal	234993											
Sterling	234997											
Sandstone	241044											
Amber	239852											
Quartz	236644											
Sierra Grey (BC Only)	143650											
Graphite (BC Only)	143654											

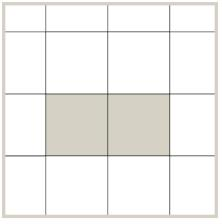
**Notes:** Broadway 300 x 300 x 65mm can be used as a Stepping Stone. Available to order in full pallets only. A \$35.00 returnable pallet fee will be charged to any bundle. Special order minimum quantity is 1000 sq ft per size. Contact your local Barkman sales representative for further details. The Unit of Measure for Stepping Stones is Each


#### Terrace NEW BC-EXCLUSIVE

DESCRIPTION	UNIT					PALLET					
	SIZE (L X W X H)		FACE AREA		WEIGHT	NO. OF	NO. 0F	FACE AREA		WEIGHT F	PRICE
	MM	IN	M2	SQ FT	LB	HORIZONTAL LAYERS	UNITS	M2	SQ FT	LB	
24 x 24	610 x 610 x 51	24 x 24 x 2	0.37	4	96.13	10	20	7.44	80	1923	
COLOURS	ITEM NO. 24X24										
Natural	143647										
Charcoal	143648		1								
Graphite	143707										

Notes: This product is for BC only. Terrace Slab uses pedestals for rooftop applications. Available to order in full bundles only. A \$35.00 returnable pallet fee will be charged to any bundle of Terrace Slab. The Unit of Measure for Diamond Face is Each.

#### PATTERNS





Straight

**Running Bond** 

# WALLS & STEPS

STATISTICS AND AND A

Barkman's wide selection of retaining walls are as versatile as they are stylish. Build small planter boxes and garden walls with Quarry Stone or our Bridgewood Wall. Erect large commercial retaining walls quickly with Rosetta<sup>®</sup> Outcropping or our Keystone Compac III wall. Whatever your project, Barkman has the wall system for you.

### Architextures™

			UNIT					PALLET				
DESCRIPTION		SIZE (H	XWXD)	FACE	AREA	WEIGHT	NO. OF	NO. OF	FACE	AREA	WEIGHT	PRICE
		MM	IN	M2	SQ FT	LB	HORIZONTAL LAYERS	UNITS	M2	SQ FT	LB	
Standard		150 x 900 x 285	5.9 x 35.43 x 11.22	0.13	1.45	188.77	3	15	2.02	21.80	2832	
Coping		150 x 900 x 285	5.9 x 35.43 x 11.22	0.13	1.45	189.9	3	15	2.02	21.80	2849	
Corner		150 x 900 x 285	5.9 x 35.43 x 11.22	0.13	1.45	184.14	2	10	1.35	14.53	1841	
					Internet Social Control of the	and capital for skips and adding of the						
COLOURS	ITEM NO. Standar	ITEM NO. D Coping	ITEM NO. Corner									
Flint	134824	137750	134830		10. 4 100							
Sterling	134825	137752	134831		- CASE							
Ash	134826	137751	134832		A CONTRACTOR	The state of the s	Santa 2 <del>11</del> Santa					

**Notes:** Every bundle of coping units will come with 6 left end coping units, 6 right end coping units and 3 regular coping units which have open ends. Available to order in full pallets only. A \$35.00 returnable pallet fee will be charged to any bundle of Architextures. This product can be mechanically installed. To calculate pieces required, multiply the wall length, in feet, by 0.338. This will give you the number of pieces required per layer. Then multiply this by the number of layers to determine total quantity required. Please note that 0.338 is the multiplier used for both the standard and coping units. For information on wall heights, consult the product installation guide and technical specifications. Check your local building codes and consult a professional engineer when required. The Unit of Measure for Architextures is Each

### Architextures<sup>™</sup> Atlas

				UNI	Т					PALLET				
DESCRIPTION			SIZE (H	XWXD)		FACE	AREA	WEIGHT	NO. OF	NO. OF	FACE	AREA	WEIGHT	PRICE
			MM	IN		M2	SQ FT	LB	HORIZONTAL LAYERS	UNITS	M2	SQ FT	LB	
Atlas Standard		150	) x 900 x 285	5.9 x 35.43 x	(11.22	0.13	1.45	188.77	3	15	2.02	21.80	2832	
Atlas Coping		150	) x 900 x 285	5.9 x 35.43 x	(11.22	0.13	1.45	189.9	3	15	2.02	21.80	2849	
Atlas Corner		150 x 900 x 285		5.9 x 35.43 x	(11.22	0.13	1.45	184.14	2	10	1.35	14.53	1841	
COLOURS	ITEM NO. Standar		ITEM NO. Coping	ITEM NO. Corner			2							
Sterling	139770-SO 139771-SO			139772-SO			ender T							

**Notes:** Every bundle of coping units will come with 6 left end coping units, 6 right end coping units and 3 regular coping units which have open ends. Available to order in full pallets only. A \$35.00 returnable pallet fee will be charged to any bundle of Architextures. This product can be mechanically installed. To calculate pieces required, multiply the wall length, in feet, by 0.338. This will give you the number of pieces required per layer. Then multiply this by the number of layers to determine total quantity required. Please note that 0.338 is the multiplier used for both the standard and coping units. Note that the closed end coping does not have the texture as the face does. Architecture Atlas is a special order product. For information on wall heights, consult the product installation guide and technical specifications. Check your local building codes and consult a professional engineer when required. The Unit of Measure for Architextures is Each

# Bridgewood Wall

		UNIT					PALL	ET			
DESCRIPTION	SIZE (H	X W X D)	FACE	AREA	WEIGHT	NO. OF	NO. OF	FACE	AREA	WEIGHT	PRICE
	MM	IN	M2	SQ FT	LB	HORIZONTAL LAYERS	UNITS	M2	SQ FT	LB	
Bridgewood Wall	152 x 1067 x 203	6 x 42 x 8	0.16	1.75	171	3	15	2.44	26.25	2526	
COLOURS	ITEM NO.										
Cedar Brown	138331										
Weathered Grey	138332				1. 60.00						

**Notes:** Available to order in full pallets only. A \$35.00 returnable pallet fee will be charged to any bundle of Bridgewood Wall. To calculate pieces required, multiply the wall length, in feet, by 0.285. This will give you the number of pieces required per layer. Then multiply this by the number of layers to determine total quantity required. For information on wall heights, consult the product installation guide and technical specifications. Check your local building codes and consult a professional engineer when required. The Unit of Measure for Bridgewood Wall is Each.

# Keystone Compac<sup>\*</sup> III

			UNIT						PA	LLET				
DESCRIPTION		SIZE (H	X W X D)		FACE	AREA	WEIGHT	NO. OF	NO. OF	NO. 0F	FACE	AREA	WEIGHT	PRICE
	MM		IN		M2	SQ FT	LB	HORIZONTAL LAYER	S UNITS	ROWS	M2	SQ FT	LB	
Keystone Compac III Hewnstone Standard	l 203 x 457	x 305	8 x 18 x 1	12	0.09	1	77.88	5	30	-	2.78	29.96	2336	
Keystone Compac III Hewnstone Corner	203 x 457.2	x 228.6	8 x 18 x	9	-	-	104	3	18	-	1.67	17.97	1872	
Coping	100x 450	x 300	3.94 x 17.72 x 11.81		-	-	66	6	48	2	21.95 linear metres	72 linear feet	3168	
Fiberglass Alignment Pins (Hewnstone)	13 x 13	33	0.5 x 5.2	25	-	-	0.08		100/ box	-	-	-	7.9/box	
COLOURS	ITEM NO. Standard	ITEM NO Corner		ITEM N Fiber( Pins										
Charcoal	139848	134788	3 134799	12316	58									
Sierra Grey	139849	134789	136462	-										
Natural	142313	142312	142314	-		J.S.	1. Jak	Ti - Ase						
Graphite (BC only)	143708	143709	)											

Notes: Sold in full pallets only. A \$35.00 returnable pallet fee will be charged to any bundle of Keystone Compac III – Hewnstone. Use 2 fiberglass pins per block to connect. For near vertical batter, place pins in front hole location. For 8.5 degree batter, place pins in back hole location. For 4 degree batter, alternate pin location starting with back pin location on first course, front location on second course and alternating on consecutive layers. Alignment pins sold separately. For information on wall heights, consult the product installation guide and technical specifications. Check your local building codes and consult a professional engineer when required. The Unit of Measure for Keystone Compac III is Each.

### Keystone Linear NEW BC-EXCLUSIVE

143718

143715

			UNIT					PAI	LLET				
DESCRIPTION		SIZE (H X	W X D)	FACE	AREA	WEIGHT	NO. OF	NO. OF	NO. OF	FACE	AREA	WEIGHT	PRICE
	MM		IN	M2	SQ FT	LB	HORIZONTAL LAYERS	UNITS	ROWS	M2	SQ FT	LB	
Keystone Linear Standard	178 x 1000	x 350	7 x 39.37 x 13.78	0.178	1.916	294.12	3	9	-	1.60	17.24	2647.08	
Keystone Linear Coping	178 x 1000	x 350	7 x 39.37 x 13.78	0.178	1.916	294.84	3	9	-	1.60	17.24	2647.08	
Fiberglass Alignment Pins (Linear)	13 x 5	1	0.5 x 2	-	-	0.03		100/ box	-		-	3.1/box	
COLOURS	ITEM NO. Standard	ITEM NO. Coping	ITEM NO. Fiberglass Pins										
Charcoal (BC only)	143714	143717	143712										
Natural (BC only)	143713	143716	-										

Notes: Sold in full pallets only. A \$35.00 returnable pallet fee will be charged to any bundle of Keystone Linear. Use 2 fibreglass pins per block or 3 for extra shear strength if desired. For a straight wall, place pins in the front hole location, closest to the centre of the block. The largest batter is 1" or 8 degrees, which you create by putting pins nearest to the outside edge of the block. The 0.5" offset is 4 degrees which you create by putting pins second from the outside edge. Straight walls can be double-sided with batters on both sides. Alignment pins are sold separately. Coping units should be used for steps. For information on wall heights, consult the product installation guide and technical specifications. Check your local building codes and consult a professional engineer when required. The Unit of Measure for Linear is Each.

Graphite (BC only)

				UNIT					P/	ALLET R	OW			PALLET			
DESCRIPTION			ZE (H X W X D)				E AREA	WEIGHT	NO. OF		E AREA	NO. 0F	NO. OF			WEIGHT	PRIC
		MM		IN		M2	SQ FT	LB	UNITS	M2	SQ FT	UNITS	ROWS	M2	SQ FT	LB	
Base Unit		x 1219 x 610		24 x 48 x 24		0.745		1450	-	-	-	2	-	-	-	2900	
Standard Unit		x 1219 x 610		24 x 48 x 24		0.745		1450	-	-	-	2	-	-	-	2900	
Top Unit	610 :	x 1219 x 610		24 x 48 x 24		0.745	8	1450	-	-	-	2	-	-	-	2900	
Half High Base Unit	305	x 1219 x 610		12 x 48 x 24		0.37	4	700	-	-	-	2	-	-	-	1400	
Half High Standard Unit	305	x 1219 x 610		12 x 48 x 24		0.37	8	700	-	-	-	2	-	-	-	1400	
Half High Top Unit	305	x 1219 x 610		12 x 48 x 24		0.37	8	680	-	-	-	2	-	-	-	1360	
Corner/End Unit	6	510 x 610		24 x 24		0.434	4.66	180	-	-	-	4	-	-	-	720	
Half High Corner/End Unit	3	805 x 610		12 x 24		0.217	2.33	100	-	-	-	8	-	-	-	800	
Step/Cap Unit	152.5 x	1219.2 x 609	9.6	6 x 48 x 24		0.186	2	600	-	-	-	8	-	-	-	4800	
COLOURS		ITEM NO. Base unit	ITEM NO. Standard Unit	ITEM NO. Top unit	ITEM I Half   Base	NU. HIGH LINIT	ITEM NO. Half high Standard Unit	HALE	NU. HIGH NIT	ITEM NO Right Cornef Unit	l R/END (	TEM NO. .EFT Corner/I Jnit	RIC END HIC CO	EM NO. Ght hal Gh RNER/ D UNIT	F LEF HAL Cor		ITEM NO Step/C/ Unit
Ledgestone Face Natural Grey		121756	121755	121757	1217	759	121758	121	760		12252	26		12	2528		11520
Boulder Face Natural Grey		115227	115226	115228	1153	324	115323	1153	325	1225	22	122523	3 1	22524	12	2525	11520
				P	1												
' Extender	4	4' Extender		Standa	rd Unit			Right Har	nd Corne	r Unit		Left Han	d Corne	r Unit			

### MagnumStone™

**Notes:** Weights may vary depending on face type. All 24 x 48 and 12 x 48 blocks can be custom ordered with drain hole as required. The 24 x 48 and 12 x 48 Top Block Units can also be custom ordered as base units (no lugs). Please ask your local sales rep regarding MagnumStone orders. For information on wall heights, consult the product installation guide and technical specifications. Check your local building codes and consult a professional engineer when required. The Unit of Measure for MagnumStone is Each.

Ledgestone Face

Boulder Face

### Quarry Stone

		UNIT				P	ALLET RO	W			PALLET			
DESCRIPTION	SIZE (H	XWXD)	FACE	AREA	WEIGHT	NO. 0F	FACE	AREA	NO. 0F	NO. OF	FACE	AREA	WEIGHT	PRICE
	MM	IN	M2	SQ FT	LB	UNITS	M2	SQ FT	UNITS	ROWS	M2	SQ FT	LB	
Standard	102 x 305 x 203	4 x 12 x 8	0.03	0.33	31	24	0.74	7.92	96	4	2.94	31.68	2976	
Smooth Standard	102 x 305 x 203	4 x 12 x 8	0.03	0.33	31	24	0.74	7.92	72	3	2.16	23.76	2232	
				100			S Martin Colored	1000						
COLOURS	ITEM NO. Standard	SMOOTH Standard												
Charcoal	103789	103790			All and and a second	and the second second								
Sierra Grey	103791	-				min								
						and the second sec	Ī.		1					
				St	andard			Smooth	Standard					

#### Specs:

Quarry Stone - 6 horizontal layers per pallet

Smooth Quarry Stone - 3 horizontal layers per pallet

**Notes:** It is recommended to go a maximum wall height of 2' high. A \$35.00 returnable pallet fee will be charged to any bundle of Quarry Stone. For information on wall heights, consult the product installation guide and technical specifications. Check your local building codes and consult a professional engineer when required. The Unit of Measure for Quarry Stone is Each.

### RomanStack

		UNIT				P	ALLET RO	W			PALLET			
DESCRIPTION	SIZE (H)	(WXD)	FACE	AREA	WEIGHT	NO. 0F	FACE	AREA	NO. OF	NO. 0F	FACE	AREA	WEIGHT	PRICE
	MM	IN	M2	SQ FT	LB	UNITS	M2	SQ FT	UNITS	ROWS	M2	SQ FT	LB	
Standard	102 x 203/152 x 203	4 x 8/6 x 8	0.02	0.22	18	24	0.5	5.35	120	5	2.48	26.75	2160	
Coping	102 x 203/152 x 203	4 x 8/6 x 8	0.02	0.22	18	24	0.5	5.35	120	5	2.48	26.75	2160	
Advanced Corner	102 x 280/203 x 203	4 x 11/8 x 8	0.02	0.22	27	12	-	-	48	4	0.99	10.7	1296	



#### Specs:

RomanStack Advanced Corner - 3 horizontal layers per pallet

RomanStack Standard and Coping- 6 horizontal layers per pallet

**Notes:** To calculate pieces required, multiply the wall length, in feet, by 1.72. This will give you the number of pieces required per layer. Then multiply this by the number of layers to determine total quantity required. Please note that 1.72 is the multiplier used for both the standard and coping units. It's recommended to go a maximum of 2' height. Minimum inside diameter of 42" (23 pieces). A \$35.00 returnable pallet fee will be charged to any bundle of RomanStack. For information on wall heights, consult the product installation guide and technical specifications. Check your local building codes and consult a professional engineer when required. The Unit of Measure for Quarry Stone is Each.

Pacific Grey

Northern Charcoal

204041

238106

204048

238107

204052

238108

			UNIT						PAL	LET				
DESCRIPTION		SIZE (H X W )		FACE	AREA	WEIGHT		NO. OF	NO. OF		FACE	AREA	WEIGHT	PRICE
	MM		IN	M2	SQ FT	LB	HORIZ	ONTAL LAYERS	UNITS	ROWS	M2	SQ FT	LB	
	152 x 457/406	x 229	6 x 18/16 x 9	0.07	0.75	-		3	12	-				
	152 x 305/254	x 229	6 x 12/10 x 9	0.05	0.50	-		3	12	-				
Wall Pallet	152 x 152/102	2 x 229	6 x 6/4 x 9	0.02	0.25	-		3	12	-	2.51	27	2475	
Wall Fallet	76 x 457/406	x 229	3 x 18/16 x 9	0.03	0.375	-		3	12	-	2.51	21	2415	
	76 x 305/254	x 229	3 x 12/10 x 9	0.02	0.25	-		3	12	-				
	76 x 152/102	x 229	3 x 6/4 x 9	0.01	0.125	-		3	12	-				
Corner Pallet	76 x 381/356	x 229	6 x 15/14 x 9	0.06	1	-		2	16	-	2.23	24	1520	
conterratier	76 x 381/356	x 229	3 x 15/14 x 9	0.03	0.5	-		2	16	-	2.25	24	1520	
		UNIT								PALLET				
DESCRIPTION		SIZE (H	X W X D)		FACE	AREA	WEIGHT	NO. 0F		NO. OF	LEN	GTH	WEIGHT	PRICE
	MM		IN		M2	SQ FT	LB	HORIZONTAL L	AYERS	UNITS	M	FT	LB	
	57 x 457/40	)6 x 260	2.25 x 18/16	x 10.25	-	-	-	3		6				
Coning Dollat	57 x 457/43	32 x 260	2.25 x 18/17 x	x 10.25	-	-	-	3		6	10.06	33	775	
Coping Pallet	57 x 305/25	54 x 260	2.25 x 12/10	x 10.25	-	-	-	3		12	10.06	33	115	
	57 x 152/10	)2 x 260	2.25 x 6/4 x	10.25	-	-	-	3		12				
											_	100	and the	AND THE SALAN
COLOURS												2 32		15
												1. Stater Barge	the mater for the	AND P TO THE
Fond du Lac	204038	038204045204049040204047204051											and the second	三、 一 (学

### Rosetta<sup>®</sup> Belvedere

**Notes:** Rosetta Belvedere Walls are replicated from real stone moulds. Barkman uses enhanced manufacturing techniques to mitigate any height variation, however, some shimming may be required in installing this product. A pair consists of a layer of 3" wall units and a layer of 6" wall units combined. The Belvedere wall pallet has 3 Pairs which is 3 horizontal layers. The Unit of Measure for Belvedere Wall and Corner pallets is Layer Pair. A Layer Pair consists of a layer of 3" wall units and a layer of 3" wall units and a layer of 6" wall units and a layer of 6" wall units and a layer of 6" wall units combined. For information on wall heights, consult the product installation guide and technical specifications. Check your local building codes and consult a professional engineer when required. The Unit of Measure for Belvedere Coping pallets is Layer, as the coping units are all a consistent height.

### Rosetta<sup>\*</sup> Dimensional Wall

		UNIT					PALLET				
DESCRIPTION	SIZE (	H X W X D)	FACE	AREA	WEIGHT	NO. OF	NO. OF	FACE	AREA	WEIGHT	PRICE
	MM	IN	M2	SQ FT	LB	HORIZONTAL LAYERS	UNITS	M2	SQ FT	LB	
Straight	102 x 305 x 203	4 x 12 x 8	0.03	0.333	28	5	75	2.32	25	2100	
Wedge	102 x 305/229 x 203			0.333	24	5	75	2.32	25	1800	
		UNIT					PALLET				
DESCRIPTION	SIZE (	H X W X D)	FACE	AREA	WEIGHT	NO. OF	NO. OF	LEN	GTH	WEIGHT	PRICE
	MM	IN	M2	SQ FT	LB	HORIZONTAL LAYERS	UNITS	Μ	FT	LB	
	64 x 610 x 318	2.50 x 24 x 12.50	-	-	-	3	9				
Coping	64 x 457 x 318	2.50 x 18 x 12.50	-	-	-	3	6	9.6	31	975	
	64 x 483 x 318	54 x 483 x 318         2.50 x 19 x 12.50			-	3	3				
										Kelmen H	

COLOURS	ITEM NO. Wall	ITEM NO. Wedge	ITEM NO. Coping	11-12
Fond du Lac	204076	204079	204082	12 Back
Copper Canyon	204075	204078	204081	an in
Pacific Grey	204077	204080	204083	
Northern Charcoal	238109	238110	238111	No. 18 A. CO
				And and a second s

**Notes:** Recommended maximum wall height is 2'. Available to order in full pallets only. A \$35.00 returnable pallet fee will be charged in any bundle of Dimensional Wall. The Unit of Measure for Dimensional Coping is Layer. For information on wall heights, consult the product installation guide and technical specifications. Check your local building codes and consult a professional engineer when required. The Unit of Measure for Dimensional Wall Straight and Wedge is Each.

### Rosetta<sup>®</sup> Kodah

			UNIT					PAL	LET				
DESCRIPTION		SIZE (H)	( W X D)	FACE	AREA	WEIGHT	NO. OF	NO. OF	NO. OF	FACE	AREA	WEIGHT	PRICE
	MM		IN	M2	SQ FT	LB	HORIZONTAL LAYERS	UNITS	ROWS	M2	SQ FT	LB	
	152 x 305	x 267	6 x 12 x 10.5	0.05	0.5	57	3	3					
Wall Pallet	152 x 533	x 267	6 x 21 x 10.5	0.08	0.875	100	3	6	3	1.95	21	2400	
Wall Fallet	152 x 762	x 267	6 x 30 x 10.5	0.12	1.25	142	3	3	5	1.90	21	2400	
	152 x 1067	x 267	6 x 42 x 10.5	1.6	1.75	200	3	6					
Corner Pallet	152 x 533	x 267	6 x 21 x 10.5	0.12	1.34	100	2	16	2	1.95	21	1600	
											INNER SARDING	the statement of	
COLOURS	ITEM NO. Wall	ITEM NO Corner											and the second
Copper Canyon	241441	241437										and the second	and the
Fond du Lac	241442	241438											
Pacific Grey	241444	241440										in a se	and the second
Northern Charcoal	241443	241439									La C		T

**Notes:** Available to order in full pallets only. A \$35.00 returnable pallet fee will be charged to any bundle of Rosetta Kodah. Kodah pieces are tapered. Minimum 8.5' radius. The Unit of Measure for Dimensional Coping is Layer. For information on wall heights, consult the product installation guide and technical specifications. Check your local building codes and consult a professional engineer when required. The Unit of Measure for Kodah Wall Standard is Layer while the Kodah Wall Corner is Each.

### Rosetta<sup>\*</sup> Outcropping

DESCRIPTION					UNIT										
DESCRIPTION				SIZE (H)			FACE		WEIGHT	NO. 0F	NO. OF		AREA	WEIGHT	PRICE
				MM	IN		M2	SQ FT	LB	UNITS	ROWS	M2	SQ FT	LB	
Pallet A			305 x 1 305 x 1	L067 x 610/508 L219 x 610/508 L524 x 610/508 L676 x 610/508	12 x 48 x 12 x 60 x	24/20 24/20	-	-	-	4	-	1.67	18	3865	
Pallet B			152 x 152 x 1 305 x 305 x 1	610 x 610/508 914 x 610/508 1219 x 610/508 914 x 610/508 1372 x 610/508 1829 x 610/508	12 x 36 x 12 x 54 x	24/20 24/20 24/20 24/20 24/20	-	-	-	6	-	1.67	18	3951	
Pallet C			152 x 610 x 1	610 x 610/508 914 x 610/508 1219 x 610/508 1524 x 610/508		24/20 24/20	-	-	-	4		1.67	18	3889	
Pallet D Freestandin	g*		305	x 1524 x 762 x 1219 x 762 x 1219 x 762	12 x 60 12 x 48 6 x 48 >	x 30	-	-	-	3	-	1.02	11	3150	
Pallet E Freestanding	g*		305	x 1829 x 762 x 914 x 762 x 914 x 762	12 x 72 12 x 36 6 x 36 >	x 30	-	-	-	3	-	.98	10.5	3500	
Corner			305	x 1219 x 737	12 x 48	x 30	.37	6.5	1204	3	-	1.11	12	3612	
Lifting Device (10406	53)			-	-		-	-	-	1	-	-	-	53	
Paraweb Rosetta Str		4)		-	-		-	-	-	1	328 lin ft per roll		-	28	
COLOURS	ITEM NO. Pallet a	ITEM NO Pallet		ITEM NO. Pallet C	ITEM NO. Pallet D - F/S	ITEM I Palle Core	10. T D - W/	ITEM N Palle	10. T E - F/S	ITEM NO Pallet Core	E W/	ITEM NO. Corner			
Copper Canyon	141445	141449		141453	141457	14146	51	14146	5	141469		104004		AN A	
Fond du Lac	141446	141450		141454	141458	14146	52	14146	6	141470		104005			
Pacific Grey	141448	141452	:	141456	141460	14146	64	14146	8	141472		104006			
Northern Charcoal	141447	141451		141455	141459	14146	3	14146	7	141471		138117		and the second	

**Notes:** Product is machine installed. Outcropping Pallet D and E are non-stocking. Outcropping Pallet D and E with core are Special Order. It is recommended that multiple bundle orders be ordered in quantities of 2A, 2B, and 1C. Pallet D and E can be ordered separately. \*Can be ordered solid or with hollow core. Available to order in full pallets only. A \$35.00 returnable pallet fee will be charged to any bundle of Outcropping. Paraweb strapping sold in full rolls only, at 328 Inft per roll. For information on wall heights, consult the product installation guide and technical specifications. Check your local building codes and consult a professional engineer when required. The Unit of Measure for Outcropping (Pallet A, B, C, D, E) is Square Feet. The Unit of Measure for Outcropping Corner is Each.

### StackStone<sup>\*</sup>

			UNIT				P/	ALLET RO	W			PALLET			
DESCRIPTION		SIZE (H )	( W X D)	FACE	AREA	WEIGHT	NO. 0F	FACE	AREA	NO. 0F	NO. OF	FACE	AREA	WEIGHT	PRICE
	IV	1M	IN	M2	SQ FT	LB	UNITS	M2	SQ FT	UNITS	ROWS	M2	SQ FT	LB	
Standard	102 x 203	/152 x 203	4 x 8/6 x 8	0.02	0.22	18	24	0.5	5.35	120	5	2.48	26.75	2160	
Coping	102 x 203	/152 x 203	4 x 8/6 x 8	0.02	0.22	18	24	0.5	5.35	120	5	2.48	26.75	2160	
Advanced Corner	102 x 280	/203 x 203	4 x 11/8 x 8	0.02	0.22	27	12	-	-	48	4	0.99	10.7	1296	
COLOURS	ITEM NO. Standard	ITEM NO. Coping	ITEM NO. CORNER				and the								
Charcoal	103957	103960	104261		and the second second	and the second	AT AN	24							
Desert Buff	103969	103972	104265												
Sierra Grey	103963	103964	104263			4 13									

Specs:

StackStone Advanced Corner - 3 horizontal layers per pallet

StackStone Standard and Coping- 6 horizontal layers per pallet

**Notes:** To calculate pieces required, multiply the wall length, in feet, by 1.72. This will give you the number of pieces required per layer. Then multiply this by the number of layers to determine total quantity required. Please note that 1.72 is the multiplier used for both the standard and coping units. It's recommended to go a maximum of 2' height. Minimum inside diameter of 42" (23 pieces). A \$35.00 returnable pallet fee will be charged to any bundle of StackStone. For information on wall heights, consult the product installation guide and technical specifications. Check your local building codes and consult a professional engineer when required. The Unit of Measure for StackStone is Each.

### StackStone<sup>®</sup> Smooth NEW BC-EXCLUSIVE

		PALLET ROW			PALLET									
DESCRIPTION	SIZE (H	X W X D)	FACE	AREA	WEIGHT	NO. OF	FACE	AREA	NO. 0F	NO. OF	FACE	AREA	WEIGHT	PRICE
	MM	IN	M2	SQ FT	LB	UNITS	M2	SQ FT	UNITS	ROWS	M2	SQ FT	LB	
Standard	100 x 211 x 190	3.93 x 8.31 x 7.48	0.021	0.226	17.50	24	5.40	5.42	144	6	3.00	32.52	2520	
Coping	100 x 211 x 190	3.93 x 8.31 x 7.48	0.021	0.226	17.45	24	5.40	5.42	144	6	3.00	32.52	2520	
Advanced Corner	100 x 283 x 190	3.93 x 11.54 x 7.48	0.028	23.33	23.33	16	-	-	96	6	1.00	28.86	2239.68	

COLOURS	ITEM NO. Standard	ITEM NO. Coping	ITEM NO. CORNER
Charcoal	143739	143747	143743
Graphite	143740	143748	143744
Sierra Grey	143741	143749	143745



**Notes:** To calculate pieces required, multiply the wall length, in feet, by 1.6. This will give you the number of pieces required per layer. Then multiply this by the number of layers to determine total quantity required. Please note that 1.6 is the multiplier used for both the standard and coping units. It's recommended to go a maximum of 2' height. Minimum inside diameter of 24" For outside curves, only the larger face can be used for the face of the wall (24 pieces will make a 49" inside diameter circle). A \$35.00 returnable pallet fee will be charged to any bundle of StackStone Smooth. For information on wall heights, consult the product installation guide and technical specifications. Check your local building codes and consult a professional engineer when required. The Unit of Measure for StackStone Smooth is Each.

# Retaining Wall Material Requirements

1) BASE MATER	IAL							
WALL LENGTH								
WALL LEINGTH		BASE HEIGHT		BASE WIDTH				MATERIAL REQUIRED
m	Х	m	х	m	÷	1	=	m <sup>3</sup>
ft	Х	ft	Х	ft	÷	27	=	cu yd
2) DRAINAGE M	IATERIAL							
WALL LENGTH		BASE HEIGHT						MATERIAL REQUIRED
m	Х	m	х	1.33	÷	1	=	m <sup>3</sup>
ft	х	ft	х	1.33	÷	27	=	cuvd

# Bridgewood Steps

			PAL				
DESCRIPTION		SIZE (L	X W X H)	WEIGHT	NO. OF	WEIGHT	PRICE
		MM	IN	LB	UNITS	LB	
Bridgewood 48" Ste	eps	1200 x 400 x 140	47.24 x 17.75 x 5.51	385	8	3080	
COLOURS	ITEM NO.						
Cedar Brown	116941						
Weathered Grey	116940						

Notes: Colours for Bridgewood Steps are not exact replications of Bridgewood Slab's Weathered Grey and Cedar Brown. The Unit of measure for Bridgewood Steps is Each



# Rosetta' Dimensional Steps

					UNIT		PAL	LET	
DESCRIPTION				SIZE (L.	X W X H)	WEIGHT	NO. OF	WEIGHT	PRICE
				MM	IN	LB	UNITS	LB	
3'				914 x 457 x 178	36 x 18 x 7	378	6	2268	
4'				1219 x 457 x 178	48 x 18 x 7	504	6	3024	
6'				1829 x 762 x 178	72 x 30 x 7	1260	2	2520	
COLOURS	ITEM NO. 3'	ITEM NO. 4'	ITEM NO. 6'						
Fond du Lac	104032	104031	104033					_	
Copper Canyon	104029	104028	104030				for the		
Pacific Grey	104035	104034	104036				and the second	and the second	M
Northern Charcoal	138119	138120	138121					and the second second	170200

Notes: A \$35.00 returnable pallet fee will be charged to any pallet of Dimensional Steps. The Unit of measure for Dimensional Steps is Each.

### Rosetta<sup>®</sup> Irregular Steps

			PAL			
DESCRIPTION	SIZE (L	WEIGHT	NO. OF	WEIGHT	PRICE	
	MM	IN	LB	UNITS	LB	
A	1372 x 559 x 178	54 x 22 x 7	458	1		
В	1524 x 610 x 178	60 x 24 x 7	600	1		
C	1067 x 432 x 178	42 x 17 x 7	349	1	2962	
D	1219 x 711 x 178	48 x 28 x 7	567	1	2902	
E	1067 x 660 x 178	42 x 26 x 7	476	1		
F	1219 x 610 x 178	48 x 24 x 7	512	1		

Copper Canyon241433Fond du Lac241434Pacific Grey241436Northern Charcoal241435	COLOURS	ITEM NO.
Pacific Grey 241436	Copper Canyon	241433
	Fond du Lac	241434
Northern Charcoal 241435	Pacific Grey	241436
	Northern Charcoal	241435



Notes: A, B, C, D, E and F sold together in full pallets only. A \$35.00 returnable pallet fee will be charged to any pallet of Irregular Steps. The Unit of Measure for Irregular Steps is Pallet.

# FINISHING TOUCHES

With all that goes into a landscape project, you want to know that the job was finished properly. Our finishing products will make sure your project stays vibrant today, and for years to follow.



# Granite Edger

		UNIT				PA	LLET R	OW			PALLET			
DESCRIPTION	SIZE (L)	( W X H)	FACE	AREA	WEIGHT	NO. OF	FAC	E AREA	NO. OF	NO. OF	FACE AR	EA	WEIGHT	PRICE
	MM	IN	M2	SQ FT	LB	UNITS	M2	SQ FT	UNITS	ROWS	M2 S	SQ FT	LB	
Granite Edger	311 x 102 x 102	12.25 x 4 x 4	-	-	15	48	-	-	192	4	-	-	2880	
COLOURS	ITEM NO.													
Charcoal	114430					0								

Notes: A \$35.00 returnable pallet fee will be charged to any bundle of Granite Edger. Unit of measure is Each.

# I-Con Edger

		UNIT				PA	<b>LLET R</b>	WC			PALLET			
DESCRIPTION	SIZE (L	X W X H)	FACE	AREA	WEIGHT	NO. OF	FACE	E AREA	NO. 0F	NO. OF	FACE	AREA	WEIGHT	PRICE
	MM	IN	M2	SQ FT	LB	UNITS	M2	SQ FT	UNITS	ROWS	M2	SQ FT	LB	
I-con Edger	314 x 92 x 102	12.375 x 3.625 x 4	-	-	15	48	-	-	192	4	-	-	2880	
Ū.														
COLOURS	ITEM NO.													
Charcoal	105171					1								
Desert Buff	105175				25	ANT!								
Sierra Grey	105174													
Graphite (BC only)	143727													
Natural (BC only)	105169													

Notes: A \$35.00 returnable pallet fee will be charged to any bundle of I-Con Edger. The Unit of measure is Each.

# Adhesive

ITEM NO.	DESCRIPTION	SIZE	COVERAGE (1/4" BEAD)	WEIGHT	PRICE
		ML	FT	LB	
123773	Alliance Gator Block Bond XP Adhesive 10 oz	295	30	-	
123774	Alliance Gator Block Bond XP Adhesive 28 oz	828	85	-	
132982	Stronghold Spray Gun Applicator	-	-	-	
133198	Stronghold Spray Adhesive 24 oz	667	510	-	
133531	Stronghold Gun Cleaner 16 oz	473	-	-	



# Edge Restraint

			UNIT		BUN	IDLE	PALLET			
ITEM NO.	DESCRIPTION	SIZE (L X W X H)		SIZE (L X W X H)		WEIGHT	NO. 0F	WEIGHT	NO. OF	PRICE
		MM	IN	LB	UNITS	LB	UNITS			
112541	Snapedge	2438 x 73 x 44	96 x 2.875 x 1.75	2	24	-	672			
103165	Spikes (Sold in full boxes only)	254 (length)	10 (length)	0.26	150	39	-			



Notes: Snapedge can be sold by the piece. The 10" landscape spikes we sell are smooth.

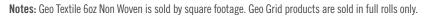
# Installation Tools

		UNIT			
ITEM NO	. DESCRIPTION	DIMENSIONS	WEIGHT	PRICE	
			LB		
103164	Paver Saver Uni Mat	L x W: 762 x 559 mm/30 x 22 in	22		
141479	VPR 450 Paver Roller	Base Plate width 16.5"	238		
139965	VPR 700 Paver Roller	Base Plate width 26"	385		
139936	Quick-E Block Clamp BL 180	Adjusts from 7" to 18"	10		
139943	Quick-E Block Clamp BL 450	Adjusts from 33" to 51"	43		
127440	Quick-E Block Clamp BL 850	Adjusts from 0" to 16 1/2"	53		
139926	Quick-E Screeder Package	3', 4 1/2', and 6'	18		
139948	Quick-E Sand Plow (Handle not included)	-	8		
139927	Quick-E-Slab Small	Adjusts from 10" to 24"	11		
139933	Elite Suction T-Handle plus Venturi Tool	6"x6" & 10"x10" pads	10		
139958	Halder Supercraft Dead Blow Mallet	70mm	4.9		
139957	Halder Simplex Wall Mallet-Medium	60mm	3.3		

**Notes:** Price fluctuates with US currency valuation, please contact Barkman for a quote. Many more options available, please call your local barkman representative for more details.

# Landscaping Materials

			UNIT		
ITEM NO.	DESCRIPTION	SIZE (I	LXW)	WEIGHT	PRICE
		MM	IN	LB	
103147	Geo-Textile 6oz Non Woven	91400 x 4572	3600 x 180	220	
133567	Geo Grid 5XT	45720 x 3658	1800 x 144	118	
133673	Geo Grid 10XT	60960 x 3658	2400 x 144	277	
123777	Alliance Gator Base (10 units per package)	902 x 597	35.5 x 23.5	15	
123767	Gator Screws	-	-	-	
123763	Gator Edge Rigid 8ft Length	-	-	-	



# **Polymeric Sand**

	UNIT	PAL	LET	
DESCRIPTION	WEIGHT	NO. OF	WEIGHT	PRICE
	LB	UNITS	LB	
Alliance Polybind Complete G2 Nevada Tan	50	56	2800	
Alliance Polybind Complete G2 Oxford Grey	50	56	2800	
Alliance Polybind Complete G2 Jet Black	50	56	2800	
Alliance Polybind Complete G2 Ivory White	50	56	2800	
	Alliance Polybind Complete G2 Nevada Tan Alliance Polybind Complete G2 Oxford Grey Alliance Polybind Complete G2 Jet Black	DESCRIPTIONWEIGHT LBAlliance Polybind Complete G2 Nevada Tan50Alliance Polybind Complete G2 Oxford Grey50Alliance Polybind Complete G2 Jet Black50	DESCRIPTIONWEIGHT UNITSNO. OF UNITSAlliance Polybind Complete G2 Nevada Tan5056Alliance Polybind Complete G2 Oxford Grey5056Alliance Polybind Complete G2 Jet Black5056	DESCRIPTIONWEIGHT UBNO.0F UNITSWEIGHT LBAlliance Polybind Complete G2 Nevada Tan50562800Alliance Polybind Complete G2 Oxford Grey50562800Alliance Polybind Complete G2 Jet Black50562800



**Notes:** These numbers on coverage are only approximate due to variability in laying application. No minimum order requirements, can be ordered by bag or by pallet as needed. BC customers must order in full pallets. For coverage calculation, refer to Alliance calculator (www.alliancegator.com/nitro-sand-polymeric-sand-simplified-calculator).

<ul> <li>✓ Yes</li> <li>➤ No</li> <li>O Optional</li> <li>~ Some sizes in this family meet requirements, call your local Barkman representative for more information.</li> </ul>	LAVING PATTERNS	PEDESTRIAN TRAFFIC	VEHICULAR TRAFFIC	EDGE RESTRAINTS	BEDDING SAND (25 MM/1 IN)	SPACERS REQUIRED	JOINT SAND	ALLIANCE POLYBIND COMPLETE G2 Sand	COMPACT AFTER INSTALL	COMPACT WITH SAVER MAT Compact with roller compactor
SLABS										
Arborwood	3	~	×	0	~	~	~	0	×	~
Bridgewood	1	~	X	0	~	$\checkmark$	0	0	×	~
Brookside	4	~	×	0	~	~	0	0	×	~
Diamond Face	-	~	×	0	~	$\checkmark$	×	×	×	~
Footing Pads	-	~	×	0	~	×	×	×	×	~
Lexington	4	~	×	0	~	$\checkmark$	0	0	×	~
Rosetta <sup>®</sup> Dimensional Flagstone	2	~	×	0	$\checkmark$	0	~	0	×	~
Rosetta <sup>®</sup> Grand Flagstone	1	~	×	0	~	0	~	0	×	~
Stepping Stone – Broadway 300 x 300 x 65mm	-	~	×	0	$\checkmark$	×	×	×	×	~
Terrace NEW BC-EXCLUSIVE	2	~	×	×	×	×	×	×	×	×
PAVERS (60 MM/2.36 IN)										
Broadway 65mm	9	~	×	~	~	×	~	0	~	~
Fjord	6		X	$\checkmark$	$\checkmark$	×	~	0	~	~
Flagstone	1		×	~	~	~	×	~		~ ~
Hexagon 65mm NEW	1		~	$\checkmark$	~	×	~	0	~	~
Holland	6		<	~	~	×	~	0		0 ✓
Roman	3	~	<ul> <li>Image: A start of the start of</li></ul>	$\checkmark$	~	$\checkmark$	~	0		× ✓
Roman Circle	1	~	~	~	~	~	~	0		×✓
Verano	2	~	✓	~	~	×	~			0 🗸
DAVEDC /00 MM /2 1E IN\										
PAVERS (80 MM/3.15 IN) Boardwalk (Special Order)	1					~		•		
Cobble	1		~	×	×	×	✓ ✓	0		✓ ✓ ✓ ✓
Holland 80mm	1		~			×	~ ~	0		<ul><li></li><li></li><li></li><li></li><li></li><li></li><li></li><li></li><li></li><li></li><li></li><li></li><li></li><li></li><li></li><li></li><li></li><li></li><li></li><li></li><li></li><li></li><li></li><li></li><li></li><li></li><li></li><li></li><li></li><li></li><li></li><li></li><li></li></ul>
	1		~ ~			X				√ √
Mesa Flagstone Navarro	1		✓ ✓			×	~	✓ 0		< < < <
PAVERS (100 MM/3.94 IN)										
Broadway 100mm & Broadway Planks	12	~	~	~	~	×	~	~	$\checkmark$	~ ~
Broadway Contour 100mm NEW	12	~	~	$\checkmark$	$\checkmark$	×	~	$\checkmark$	$\checkmark$	~ ~

Note: Alliance Polybind Complete G2 sand recommended for commercial/high traffic areas. Indications on Terrace refer to rooftop applications.

	NATURAL	CHARCOAL	ANTIQUE BROWN	SIERRA GREY	DESERT BUFF	GLACIER	BEDROCK	STERLING	CEDAR BROWN	WEATHERED GREY	FOND DU LAC	COPPER CANYON	NORTHERN CHARCOAL	PACIFIC GREY	HAZEL	FLINT	SANDSTONE	KODIAK BROWN	TIMBER WOLF GREY	QUARTZ	ASH	AMBER	GRAPHITE (BC only)
PAVERS																							
Boardwalk										Spec	ial O	rde	r Co	lour	S								
Broadway 65mm		•		•				•									•						•
Broadway 100mm	•	•		-				•									-			•	•	•	-
Broadway Contour 100mm	-	-						-		Spec	cial C	Drde	r Co	lour	s					-	-	-	
Bullnose		•																					
Cobble		•																					
Colonial Eco										Spec	cial C	)rde	r Co	lour	s								
Fjord						ullet	ullet																
Flagstone			•	•																			
Granite Edger		ullet																					
Hexagon 65mm	•	ullet																			ullet		
Holland	•	ullet	ullet	ullet																			lacksquare
Holland 80mm		•																					
Holland Eco										Spec	cial C	Drde	r Co	lour	S								
I-con Edger		•		$\bullet$	ullet																		
Mesa Flagstone				•				•															
Navarro		•		•																			
Roman		•		•	•																		•
Roman Bullnose		•																					
Roman Circle		•	•	•																			•
Turfstone Eco	•	-		-																			
Verano		•		•																			
SLABS																							
Arborwood																							
Bridgewood																							
Brookside		•		•					•	•													
Diamond Face				Ū											Ū								
Lexington								•								•	•						
Rosetta <sup>®</sup> Dimensional Flagstone								-			۲	•	•	•		-	-						
Rosetta <sup>®</sup> Grand Flagstone											•	۲	۲	٠									
Stepping Stone - Broadway 300 x 300 x 65mm	•	ullet		lacksquare				ullet									•			lacksquare	lacksquare		
Terrace (BC only)	٠	٠																					•

Note: Sierra Grey for Broadway 65mm and Stepping Stone is BC only.

	NATURAL	CHARCOAL	SIERRA GREY	DESERT BUFF	GREY	STERLING	FOND DU LAC	COPPER CANYON	NORTHERN CHARCOAL	PACIFIC GREY	FLINT	ASH	CEDAR BROWN	WEATHERED GREY	GRAPHITE (BC only)
WALLS															
Architextures						•					$\bullet$	lacksquare			
Architextures Atlas						ullet									
Bridgewood Wall													ullet	ullet	
Keystone Compac III – Hewnstone	•		ullet												$\bullet$
Keystone Linear	•	•													
MagnumStone <sup>™</sup>	•	)													
Quarry Stone		•	۲												
RomanStack®		•	ullet	ullet											
Rosetta <sup>®</sup> Belvedere								ullet	ullet	ullet					
Rosetta <sup>®</sup> Dimensional Wall							lacksquare	ullet	ullet	ullet					
Rosetta <sup>®</sup> Kodah								ullet	ullet	ullet					
Rosetta®Outcropping							lacksquare	ullet	$\bullet$	ullet					
Smooth Quarry Stone		•													
Splitface Coping		•	lacksquare												
StackStone		•	ullet	ullet											
StackStone <sup>®</sup> Smooth		•	ullet												$\bullet$

# It's What's Underneath That Counts



#### Compacted Native Soil Subgrade

Preparation of the native soil subgrade is critical to the performance of an interlocking concrete pavement. Large rocks, roots, organic material and all other debris should be removed from the native soil subgrade and in turn be replaced with the crushed aggregate material that will be used to construct the compacted aggregate base. From there, the soil subgrade should be compacted to a minimum 98% standard Proctor density, with modified Proctor density being the preferred standard to use for vehicular applications. The overall success of an interlocking concrete pavement begins with a native soil subgrade that has been prepared and compacted as per the standards and guidelines set out by the Interlocking Concrete Pavement Institute.

#### Compacted Aggregate Base Layer

The functionality, lifespan and success of an interlocking concrete pavement application is directly related to the compacted aggregate base installed beneath it. Each unique project requires that a proper base design and materials be determined based upon several different variables. Contact your local Barkman representative for more information.

### Screeded Bedding Layer

Like the compacted aggregate base, the screeded bedding layer plays a vital role in the overall performance of an interlocking concrete pavement application. The Interlocking Concrete Pavement Institute states that precast concrete pavers should be installed on top of an uncompacted 25 mm layer of concrete sand (CSA A23.1). For more information on what your commercial project will require, you can get in touch with your local Barkman representative.

The ICPI technical specifications are also great resources for application information. (www.icpi.org)

# LANDSCAPE KITS

Landscape kits offer a cost effective way to turn any backyard into something special without custom concrete work. In an afternoon or less, you could build a complete kit from our collection of bars, fire pits and our Quarry Stone Outdoor Kitchens. Modular in design and timeless in their appeal, Barkman kits offer the easy choice to elevate your backyard ambitions.

# Quarry Stone Fireplaces

	SPE	CIFICATIONS					PALLET	S				
KIT		ED SIZE (H X W X I	))	NO. OF				HT (LB)			INCLUDES	PRICE
	MM	IN		SKIDS	1	2	3	4	TOTAL	CHARGED		
Quarry Stone Fireplace	2699 x 1397 x 1	156 106.25 x 5	55 x 45.5	4	3064	2998	1320	683	8065	3	Quarry Stone, Charcoal accents, fire brick, arch, mantle, recess panel, roof, fire brick, fireplace caps, raincap, plastic and steel shims, adhesive, gloves, instructions	
Raincap	257 x 476 x 68	36 10.13 x 18	3.75 x 27	1	10				10	-	Raincap	
Quarry Stone Fireplace Wood Storage	889 x 1061 x 9	14 35 x 40	) x 36	1	2359				2359	2	Quarry Stone, countertop, shims, adhesive, gloves, instructions	
Quarry Stone Compact Fireplace	1981 x 1118 x 1	016 78 x 44	↓x 40	3	3036	2176	594		5806	3	Quarry Stone, fire brick, hearth, cap, mantle, spark arrestor, shims, high heat sealant, adhesive, instructions, gloves	
Quarry Stone Compact Fireplace Wood Storage	965.2 x 813 x 7	711 38 x 32	2 x 28	1	2047	2176	594		2047	2	Quarry Stone, countertop, shims, adhesive, gloves, instructions	
COLOURS	ITEM NO. Fireplace	ITEM NO. Wood storage	ITEM NO Compac Firepla	т	ITEM NO Compac Firepla Wood St	T Ce	RAINCAF	)				
Sierra Grey/ Charcoal Accent	134517	113461	119339		120519		134752					

**Notes:** These kits were formerly named Stone Oasis Fireplace and Stone Oasis Compact Fireplace. Colours may vary between various components. For detailed video installation, please visit BarkmanConcrete.com

### Architextures Fire Pit

	SPECIFI	CATIONS	PA	LLETS	
KIT	ASSEMBLED SI	ZE (H X W X D)	NO. OF	WEIGHT	INCLUDES PRICE
	MM	IN	PALLETS	LB	
Architextures Wall Fire Pit	400 x 1184 x 1184 (outside)	15.75 x 47 x 47 (outside)	1	2069.68	Architextures Wall Corners, Coping, 30" Fire pit liner, 23" Spark Arrestor
	400 x 614 x 614 (inside)	15.75 x 24 x 24 (inside)			
Fire Pit Liner (141369)	409.7 x 762 x 762	16.13 x 30 x 30			
Spark Arrestor (134499)	584.2 x 584.2	23 x 23			
COLOURS	ITEM NO.				
Ash	123824				
Sterling	123839				The second se
Flint	123842				

**Notes:** The Architextures Fire Pit has 2 layers with 4 pcs per layer and 8 pcs of coping layer. Inside dimensions of steel liner are 24.19" or 615mm. The consumer is responsible for reviewing the local regulations, by-laws, building codes, insurance implications any above ground and underground services pertaining to product installation and use. Fire pit fire size should not allow flame to contact the top layers. Fire pits should not be placed directly on concrete products as high heat can adversely affect the product integrity.

### Bridgewood Fire Pit

	SPECIF	ICATIONS	PAL	LETS	
KIT	ASSEMBLED S	SIZE (H X W X D)	NO. 0F	WEIGHT	INCLUDES PRICE
	MM	IN	PALLETS	LB	
Bridgewood Wall Fire Pit	305 x 1270 x 1270 (outside)	12 x 50 x 50 (outside)	1		Bridgewood Wall, gloves, instructions, 37" Steel liner, 29" spark arrestor
	305 x 864 x 864 (inside)	12x 34 x 34 (inside)			
Fire Pit Liner (134764)	318 x 940 x 940	12.5 x 37 x 37			
Spark Arrestor (134783)	737 x 737	29 x 29			
COLOURS	ITEM NO.				
Cedar Brown	141047				
Weathered Grey	141048				

**Notes:** The Bridgewood Wall Fire Pit has 2 layers with 4 pcs per layer. Inside dimensions of steel liner are 34" or 864mm. The consumer is responsible for reviewing the local regulations, by-laws, building codes, insurance implications any above ground and underground services pertaining to product installation and use. Fire pit fire size should not allow flame to contact the top layers. Fire pits should not be placed directly on concrete products as high heat can adversely affect the product integrity.

#### **SPECIFICATIONS** PALLETS KIT ASSEMBLED SIZE (H X W X D) NO. OF WEIGHT INCLUDES PRICE PALLETS MM LB IN 305 x 1118 x 1118 12 x 44 x 44 Square Complete Quarry Stone, gloves, 27" spark arrestor 1 1190 (outside) (outside) 305 x 711 x 711 $12 \times 28 \times 28$ (inside) (inside) Square Spark Arrestor 686 x 686 27 x 27 5 (113807) Fire Pit Liner<sup>\*</sup> (115253) 711 x 711 28 x 28 1 55 COLOURS ITEM NO. Charcoal 113806 Sierra Grey 115753

### Quarry Stone Fire Pit

Notes: The Quarry Stone Fire pit, formerly the Stone Oasis Square Fire Pit has 3 layers with 12 pieces per layer. \*Fire Pit liner sold separately.

The consumer is responsible for reviewing the local regulations, by-laws, building codes, insurance implications any above ground and underground services pertaining to product installation and use. Fire pit fire size should not allow flame to contact the top layers. Fire pits should not be placed directly on concrete products as high heat can adversely affect the product integrity.

### Smooth Quarry Stone Fire Pit

	SPECIF	ICATIONS	PALL	ETS		
KIT	ASSEMBLED S	SIZE (H X W X D)	NO. OF	WEIGHT	INCLUDES P	PRICE
	MM	IN	PALLETS	LB		
Square Complete	305 x 1118 x 1118 (outside)	12 x 44 x 44 (outside)	1	1217	Smooth Quarry Stone, gloves, 27" spark arrestor, Fire Pit liner	
	305 x 711 x 711 (inside)	12 x 28 x 28 (inside)				
Square Spark Arrestor (113807)	686 x 686	27 x 27	-	5		
Fire Pit Liner (115253)	711 x 711	28 x 28	1	55		
COLOURS	ITEM NO.					
Charcoal	134379					
Sierra Grey	137931					

**Notes:** The Smooth Quarry Stone Fire pit, formerly the Modern Fire Pit has 3 layers with 12 pieces per layer. The consumer is responsible for reviewing the local regulations, by-laws, building codes, insurance implications any above ground and underground services pertaining to product installation and use. Fire pit fire size should not allow flame to contact the top layers. Fire pits should not be placed directly on concrete products as high heat can adversely affect the product integrity.

### Rosetta<sup>®</sup> Belvedere Fire Pit

IntermIntermIntermIntermIntermIntermIntermIntermIntermIntermIntermBelvedere Fire Pit368.3 x (+x/-73.2) (outside) (outside) (outside) (inside)14.5 x (+/-58) (outside)11257 (IssBelvedere, gloves, black steel ringCircle Spark Arrestor' (114836) (inside)-x 940 (inside)-x 377 (Iss-12Circle Black Steel Ring (103593)305 x 965 (Iss12 x 38 (Iss145Colours Fond du Lac Copper Canyon 103511ItemItemItemPacific Grey Northern Charcoal 138122138122ItemItem	KIT		SPECIFIC Assembled S		PALL NO. OF	ETS WEIGHT	INCLUDES	PRICE
Belvedere Fire Pit (outside) (outside) 381 x 940 15 x 37 (inside) (inside) Circle Spark Arrestor' (114836) - x 940 - x 37 - 12 Corcle Black Steel Ring (103593) 305 x 965 12 x 38 1 45 COLOURS ITEM NO. Fond du Lac 103507 Copper Canyon 103511 Pacific Grey 103508							INCLUDED	THICL
(inside)       (inside)         Circle Spark Arrestor' (114836)       - x 940       - x 37       -       12         Circle Black Steel Ring (103593)       305 x 965       12 x 38       1       45         ColLOURS       ITEM NO.       ITEM NO.       ITEM NO.       ITEM NO.         Fond du Lac       103507       -       -       1         Pacific Grey       103508       -       -       -	Belvedere Fire Pit				1	1257	Belvedere, gloves, black steel ring	
Circle Black Steel Ring (10359)305 x 96512 x 38145ColoursITEM NO.Fond du Lac103507Copper Canyon103511Pacific Grey103508								
COLOURSITEM NO.Fond du Lac103507Copper Canyon103511Pacific Grey103508	Circle Spark Arrestor* (114	836)	- x 940	- x 37	-	12		
Fond du Lac103507Copper Canyon103511Pacific Grey103508	Circle Black Steel Ring (103	593)	305 x 965	12 x 38	1	45		
Fond du Lac103507Copper Canyon103511Pacific Grey103508								Jon -
Copper Canyon103511Pacific Grey103508	COLOURS	ITEM NO.						and the second sec
Pacific Grey 103508	Fond du Lac	103507						
	Copper Canyon	103511						
Northern Charcoal 138122	Pacific Grey	103508						
	Northern Charcoal	138122						1

**Notes:** 37" diameter spark arrestor sold separately. Caps don't contact lip of steel ring. For detailed video installation, please visit BarkmanConcrete.com. The consumer is responsible for reviewing the local regulations, by-laws, building codes, insurance implications any above ground and underground services pertaining to product installation and use. Fire pit fire size should not allow flame to contact the top layers. Fire pits should not be placed directly on concrete products as high heat can adversely affect the product integrity.

### Rosetta' Dimensional Fire Pit

		SPECIFIC	ATIONS	PALL	ETS		
KIT		ASSEMBLED SIZ	ZE (H X W X D)	NO. OF	WEIGHT	INCLUDES	PRICE
		MM	IN	PALLETS	LB		
Dimensional Fire Pit		305 x 1118 x 1118 (outside)	12 x 44 x 44 (outside)	1	1170	Dimensional Wall, 27" spark arrestor, liner, gloves	
		305 x 711 x 711 (inside)	12 x 28 x 28 (inside)				
Square Spark Arrestor (113	3807)	675 x 675	27 x 27	-	5		
Square Fire Pit Liner (1152	53)	711 x 711	28 x 28	1	55		
							ALC: N
COLOURS	ITEM NO.						
Fond du Lac	115347					AND IN A CASE OF A CASE	CALS.
Copper Canyon	115346						Chilling Street
Pacific Grey	115348						Ser. Mary
Northern Charcoal	138123						

**Notes**: The consumer is responsible for reviewing the local regulations, by-laws, building codes, insurance implications any above ground and underground services pertaining to product installation and use. Fire pit fire size should not allow flame to contact the top layers. Fire pits should not be placed directly on concrete products as high heat can adversely affect the product integrity.

### StackStone Fire Pit

	SPECIFICATIONS ASSEMBLED SIZE (H X D)			ETS					
KIT				WEIGHT	INCLUDES		PRICE		
	MM	IN	PALLETS	LB					
Circle Complete	305 x 1067 (outside)	12 x 42 (outside)	1	838	StackStone <sup>®</sup> , g	gloves, 24" spark arrestor, instructions			
	305 x 635 (inside)	12 x 25 (inside)							
Circle Spark Arrestor (112548)	- x 610	- x 24		5					
COLOURS	ITEM NO.								
Charcoal	103520								
Desert Buff	103519								
Sierra Grey	103522								

**Notes:** The StackStone Fire pit, formerly the Stone Oasis Circle Fire Pit has three layers with 16 pieces per layer. For detailed video installation, please visit BarkmanConcrete.com. The consumer is responsible for reviewing the local regulations, by-laws, building codes, insurance implications any above ground and underground services pertaining to product installation and use. Fire pit fire size should not allow flame to contact the top layers. Fire pits should not be placed directly on concrete products as high heat can adversely affect the product integrity.

### StackStone Fire Pit Accessories NEW

	SPECIFIC	SPECIFICATIONS							
KIT	ASSEMBLED	SIZE (H X D)	NO. 0F	WEIGHT	INCLUDES	PRICE			
	MM	IN	PALLETS	LB					
Coping	51 x 1118 (outside)	2 x 44 (outside)	1	171.54	6 coping units				
	51 x 635 (inside)	2 x 25 (inside)							
Liner	356mm x 762mm	14 x 30	1	48					
COLOURS	ITEM NO.								
Natural & Charcoal Copi	ng					<			
Stackstone Firepit Coping Kit – Charcoal	143518								
Stackstone Firepit Coping Kit - Natural	143308					)			
Steel Ring Liner									
Stackstone Firepit Liner Kit	143309								

**Notes:** The StackStone Fire Pit is sold separately. The Coping for the fire pit is sold separately and can be purchased as a set of 6 pieces. The liner is sold separately. Liner only fits in the fire pit unit with the coping around it. Without the coping, the liner will be too high for the fire pit.

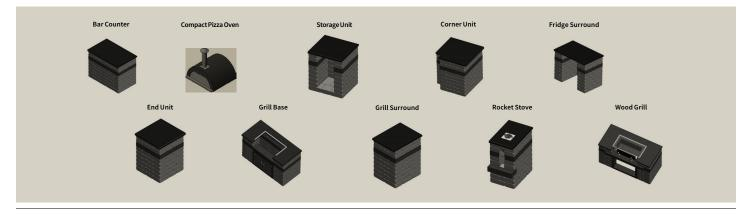
### Barkman Outdoor Kitchen Kits

		SPECIFIC					PALLE	rs				
КІТ	ITEM NO.	ASSEMBLED SI BASE (		NO. OF			WEIG	HT (LB)			INCLUDES	PRICE
		MM	IN	SKIDS	1	2	3	4	TOTAL	PALLETS CHARGED		
Quarry Stone Bar Counter	141078	953 x 1226 x 787 1219 x 711	37.5 x 48.25 x 31 48 x 28	1	3049.04	-	-		3049.04	2	Quarry Stone, Polished Granular Finish Countertop, Gloves, Shims, Adhesive	
Quarry Stone Extended Bar Counter	141270	953 x 1226 x 1041 1219 x 711	37.5 x 48.25 x 41 48 x 28	1	3109.35	-	-	-	3109.35	2	Quarry Stone, Polished Granular Finish Countertop, Gloves, Shims, Adhesive	
Compact Pizza Oven Unit	135882	1016 x 762 x 749 814 x 711	40 x 30 x 29.5 32 x 28	1	115	-	-	-	115	1	Pizza Oven unit, pizza peel	
Quarry Stone Corner Unit	141079	953 x 953 x 953 914 x 914	37.5 x 37.5 x 37.5 36 x 36	1	2936.73	-	-	-	2936.73	2	Quarry Stone, Polished Granular Finish Countertop, Gloves, Shims, Adhesive	
Quarry Stone LH Extended Corner Unit	141271	953 x 1207 x 953 914 x 914	37.5 x 47.5 x 37.5 36 x 36	1	2983.56	-	-	-	2983.56	3	Quarry Stone, Polished Granular Finish Countertop, Gloves, Shims, Adhesive	
Quarry Stone RH Extended Corner Unit	141272	953 x 1207 x 953 914 x 914	37.5 x 47.5 x 37.5 36 x 36	1	2983.56	-	-	-	2983.56	3	Quarry Stone, Polished Granular Finish Countertop, Gloves, Shims, Adhesive	
Quarry Stone End Unit	141080	953 x 749 x 787, 711 x 711	37.5 x 29.5 x 31, 28 x 28	1	2022.2	-	-	-	2022.2	2	Quarry Stone, Polished Granular Finish Countertop, Gloves, Shims, Adhesive	
Quarry Stone Extended End Unit	141273	953 x 749 x 1041, 711 x 711	37.5 x 29.5 x 41, 28 x 28	1	1974.98	-	-	-	1974.98	2	Quarry Stone, Polished Granular Finish Countertop, Gloves, Shims, Adhesive	
Quarry Stone Fridge Surround	141077	953 x 1226 x 787 1219 x 711	37.5 x 48.25 x 31 48 x 28	1	2473.42	-	-	-	2473.42	2	Quarry Stone, Polished Granular Finish Countertop, Gloves, Shims, Adhesive	
Quarry Stone Extended Fridge Surround	141269	953 x 1226 x 1041 1219 x 711	37.5 x 48.25 x 41 48 x 28	1	2533.74	-	-	-	2533.74	2	Quarry Stone, Polished Granular Finish Countertop, Gloves, Shims, Adhesive	
Quarry Stone Grill Base	141073	953 x 1630 x 787	37.5 x 64.19 x 31	1	3260.65	-	-	-	3260.65	2	Quarry Stone, Door Frame, Set of Doors, Polished Granular Finish Countertop, Gloves, Shims	
Quarry Stone Grill Surround	141075	953 x 611 x 787 610 x 711	37.5 x 24.06 x 31 24 x 28	1	1758.86	-	-	-	1758.86	2	Quarry Stone, Polished Granular Finish Countertop, Gloves, Shims, Adhesive	

		SPECIFI					PALLE	ſS				
КІТ	ITEM NO.	ASSEMBLED SI BASE (		NO. OF			WEIG	HT (LB)			INCLUDES	PRICE
		MM	IN	SKIDS	1	2	3	4	TOTAL	PALLETS CHARGED		
Quarry Stone Rocket Stove	141076	953 x 510 x 851 508 x 711	37.5 x 20.06 x 33.5 20 x 28	1	1681	-	-	-	1681	2	Quarry Stone, Polished Granular Finish Countertop, Stainless Steel Trim, Rocket Stove Assemble, Stainless Steel Cooking Element, Adhesive, Gloves, Shims.	
Quarry Stone Storage Unit	141081	953 x 814 x 787 813 x 711	37.5 x 32.09 x 31 32 x 28	1	1947	-	-	-	1947	2	Quarry Stone, Polished Granular Finish Countertop, shims, adhesive, gloves, instructions	
Quarry Stone Extended Storage Unit	141274	953 x 814 x 1041 813 x 711	37.5 x 32.06 x 41 32 x 28	1	1987	-	-	-	1987	2	Quarry Stone, Polished Granular Finish Countertop, Gloves, Shims, Adhesive	
Quarry Stone Wood Grill	141074	953 x 1630 x 787 1626 x 711	37.5 x 64.19 x 31 64 x 28	1	4206	-	-	-	4206	3	Quarry Stone, Door Frame, Polished Granular Finish Countertop, Firebrick, Stainless Steel Spark Arrestor, Stainless Steel Food Grill, Adhesive, Gloves, Shims	

COLOURS

Sierra Grey/Charcoal Accent



**Notes:** Quarry Stone Outdoor Kitchen Kits come with Polished Granular Finish Countertop which have an exposed aggregate and smooth finish. Colours may vary between various components. When ordering the Extended Countertop, determine Left or Right unit by imagining standing behind the bar counter looking out towards the extended countertop section. Example: looking to the right side would entail ordering a right unit Extended Countertop. The Quarry Stone Compact Pizza Oven kit is made up of the Pizza Oven unit (Nonno Peppe) and the Quarry Stone Storage Unit that acts as a wood storage. These components are purchased separately. Outdoor kitchen kits produced prior to 2020 contain a wetcast band, which makes these kits 1" shorter than our current ones. These kits won't line up with our latest Quarry Stone Outdoor due to the height difference.

### Barkman Outdoor Kitchen Kit Components

		SPEC	IFICATIONS	PALL	ETS	_	
KIT COMPONENTS	ITEM NO.	ASSEMBLE	D SIZE (L X W X H)	NO. OF		INCLUDES	PRICE
		MM	IN	PALLETS	LBS		
Bar & Fridge Countertop	141065	-	48.25 x 31 x 1.5	1	187	Polished Granular Finish Countertop	
Bar and Fridge Extended Countertop	141066	-	48.25 x 41 x 1.5	1	247	Polished Granular Finish Countertop	
Corner Unit Countertop	141069	-	37.5 x 37.5 x 1.5	1	171	Polished Granular Finish Countertop	
Corner Unit Extended LH Countertop	141017	-	47.5 x 37.5 x 1.5	1	217	Polished Granular Finish Countertop	
Corner Extended RH Countertop	141016	-	47.5 x 37.5 x 1.5	1	217	Polished Granular Finish Countertop	
Compact Storage Countertop	141067	-	32 x 31 x 1.5	1	124	Polished Granular Finish Countertop	
End Unit Countertop	141071	-	29.5 x 31 x 1.5	1	114	Polished Granular Finish Countertop	
End Unit Extended Countertop	141072	-	29.5 x 41 x 1.5	1	151	Polished Granular Finish Countertop	
Grill Base Door Assembly	141003	-	32 x 6.5 x 24	1	139	Frame, Hinges (4), Doors (2), Pulls (2)	
Grill Surround Countertop	141063	-	24 x 31 x 1.5	1	94	Polished Granular Finish Countertop	
Storage Unit Extended Countertop	141068	-	32 x 41 x 1.5	1	165	Polished Granular Finish Countertop	
Rocket Stove Assembly	140286	-	12.13 x 4.75 x 22.25	1	23	Heat Assembly	
Rocket Stove Cooking Element	140284	-	7 x 7 x 1.25	1	1	Stainless Steel Cooking Element	
Rocket Stove Countertop	141064	-	20 x 31 x 1.5	1	76	Polished Granular Finish Countertop	
Rocket Stove Trim	140292	-	8 x 8 x .13	1	2	Stainless Steel Trim	
Countertop Trim	141001	-	34.5 x 18 x 1.5	1	3	Stainless Steel Trim	
Grill Back Countertop	141062	-	32 x 9.5 x 1.5	1	38	Polished Granular Finish Countertop	
Grill Base Door Frame	141012	-	32 x 6.5 x 24	1	138	GFRC door frame	
Grill Side Countertop	141061	-	16 x 31 x 1.5	1	63	Polished Granular Finish Countertop	
Stainless Steel Food Grill	141008	-	31 x 15 x .75	1	4	Stainless Steel Food Grill	
Wood Grill Bridge	141010	-	40 x 13.5 x 8	1	214	-	
Wood Grill Spark Arrestor	141009	-	23 x 4.5 x 8.125	1	5	Stainless Steel Spark Arrestor	

**Notes:** Polished Granular Finish Countertop have an exposed aggregate and smooth finish. Colours may vary between various components. When ordering the Extended Countertop, determine Left or Right unit by imagining standing behind the bar counter looking out towards the extended countertop section. Example: looking to the right side would entail ordering a right unit Extended Countertop.

# Barrier Curbs

ITEM NO.			PAL				
	DESCRIPTION	SIZE (L X W A	SIZE (L X W AT BASE X H)			WEIGHT	PRICE
		MM	IN	LB	UNITS	LB	
106470	120" x 26"	3048 x 425 x 660	120 x 16.75 x 26	1570	-	-	
106484*	120" x 30"	3048 x 425 x 762	120 x 16.75 x 30	2225	-	-	
106489	60" x 26"	1524 x 425 x 660	60 x 16.75 x 26	775	-	-	
106488*	60" x 30"	1524 x 425 x 762	60 x 16.75 x 30	1115	-	-	

Notes: \*30" high Barrier Curbs have forklift pockets. No pallet required. All 10' Barrier Curbs have 3/4" Threaded insert for lifting.

# Highway Barrier Curbs

			PAL				
ITEM NO.	DESCRIPTION	SIZE (L)	X W X H)	WEIGHT	NO. OF	WEIGHT	PRICE
		MM	IN	LB	UNITS	LB	
106480	60"	1524 x 572 x 851	60 x 22.5 x 33.5	2150	-	-	
106476	120"	3048 x 572 x 851	120 x 22.5 x 33.5	4300	-	-	

Notes: Lifting eyes sold separately. Highway barrier curbs have forklift pockets. 10' Barrier Curbs have 3/4" threaded insert for lifting.

# Curbs

	ITEM NO.			PAL				
		DESCRIPTION	SIZE (L)	WEIGHT	NO. OF	WEIGHT	PRICE	
			MM	IN	LB	UNITS	LB	
	105179	Parking	2438 x 203 x 140	96 x 8 x 5.5	340	10	3400	

Notes: Parking Curb includes 2 pins (15mm x 432mm). Sold by the piece.

### **Boat Ramp Pads**

ITEM NO.		UNIT					
	DESCRIPTION	SIZE (L X	WEIGHT	PRICE			
		MM	IN	LB			
105669	10'/120"	3048 x 356 x 102	120 x 14 x 4	565			
105673	12'/144"	3658 x 432 x 127	144 x 17 x 5	1011			

**Notes:** 12' Boat Ramp Pad coverage is 17" per Boat Ramp Pad. Detailed specifications available. 1/2" cable not supplied. 20 mm pipe sleeve not supplied. 10' Boat Ramp Pad includes bolting tabs. 5/8" x 3/4" bolts are included.


# Splash Pads

			PAL	LET			
ITEM NO.	DESCRIPTION	SIZE (L	X W X H)	WEIGHT	NO. OF	WEIGHT	PRICE
		MM	IN	LB	UNITS	LB	
141474	30" Natural	762 x 305 x 80	30 x 12 x 3.13	78	28	2184	

Notes: 30" Splash Pads sold in full bundles only.



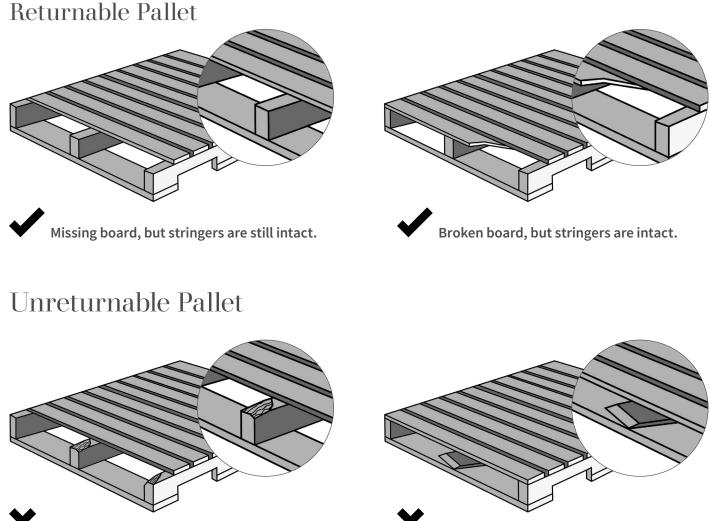








62



Stringers have broken ends.



Notes: Only pallets with "Barkman" painted on the side will be received by Barkman. Other brand pallets or pallets without the "Barkman" paint will not be received and no credit will be issued. Barkman will only charge for pallets with the "Barkman" name on the side. Barkman will receive and credit in full returnable Barkman pallets that are in acceptable condition. Barkman works diligently to ensure no broken pallets leave our yard to your location. Should an "unacceptable" pallet be brought to your yard by delivery, please document it before being unloaded and inform Barkman immediately. This will ensure Barkman does not improperly invoice you for faulty product. Contact your nearest drop off yard before drop off to ensure the best possible service.

#### **The Environment**

At Barkman we are committed to being good stewards of the planet. Not only are our products excellent choices for people concerned about the environment, we employ environmental best practices throughout our manufacturing and operations whenever possible.

#### **Barkman Warranty**

Barkman Concrete warrants the structural integrity of our paving stone, slabs and retaining wall units. For homeowners, we offer a transferable lifetime warranty, where we will replace or repair at our option, without charge any defective product installed and maintained to our guidelines under normal use. Commercial uses have specific warranties as well.

For more information on this and our warranty policy on other product lines, please go to our website at www.barkmanconcrete. com/about/warranty.

#### **Quality and Support Pledge**

All Barkman products are guaranteed to meet or exceed the Canadian Standards Association (CSA) standards. We use only superior grade materials and employ stringent quality control measures throughout the manufacturing process to ensure a quality product every time. We also support our products with one of the industry's largest network of dealers and contractors. When you need us, we'll be there to help.

Important: Actual colours may vary per region and production facility. Every effort has been made to ensure accuracy in the colour representations found in our product catalogues. However, due to the natural characteristics of concrete, the manufacturing process and print reproduction, actual colours in the final product may vary from that shown.

#### **How to Order**

Ordering Barkman products is as simple as calling or visiting one of our many dealers or contractors. For our convenient dealer locator please visit our website BarkmanConcrete.com/ find-a-dealer. Kindly be ready to specify product style and colour choice if required.

If working directly with a contractor, please be sure to specify Barkman products to ensure Barkman quality.

#### Installation and Project Estimation Support

Barkman provides easy-to-read installation guides that contain simple step-by-step instructions to help make installation a snap. Visit BarkmanConcrete.com/Resources to download a copy. Our website and Barkman App also features a handy product calculator that allows you to easily calculate the quantity of Barkman material and accessories.

#### Colour Blend Information Pavers, Slabs and Walls

Amber: White with Amber Speckles Antique Brown: Brown (Reddish), Buff, Charcoal Ash: Natural, Grey Charcoal: Charcoal Cedar Brown: Various shades of Brown Desert Buff: Various Shades of Buff Flint: Charcoal, White, Gold Fleck Hazel: Tan, Brown, Buff Kodiak Brown: Light and Dark Brown Natural: Natural Grey Ouartz: White with Black Speckles Sandstone: Various shades of Brown and Buff. with White Sierra Grey: Buff, Charcoal Sterling: White, Charcoal, Greys Timber Wolf Grey: Light and Dark Grey Weathered Grey: Various shades of Grey Glacier: Light Grey with Dark Grey blends Bedrock: Dark Grey with Charcoal blends Graphite - Charcoal and Natural blend

#### Rosetta®

Copper Canyon: Dark Brown, Charcoal Fond du Lac: Buff, Light Brown, Charcoal Pacific Grey: Light Grey, Charcoal Northern Charcoal: Charcoal

#### Product Changes for 2023 NEW PRODUCTS

Hexagon 65mm – Natural, Ash, Charcoal StackStone Fire Pit with Coping and Liner Broadway Contour 100mm (Special Order Only) Terrace Slab (BC only) Graphite colour (BC only)

#### DISCONTINUED PRODUCTS

**Walls** Durahold Durahold2 Pisa2

**Finishing Touches** 

#### Pillar Caps

#### Landscape Kits

Quarry Stone Curved Bar Quarry Stone Pillar Belvedere Pillar Dimensional Pillar

#### **Specialty Products**

Event Barrier Landscape Curbs Truck Curbs Bicycle Stands Pool Heater Pad Rain Drain 51" Natural Splash Pad 96" Natural Splash Pad

All Site Furnishings are discontinued

All Septic Tanks, Well Cribbing and Sump Pump Pits are discontinued

Barkman does its best to ensure accuracy for all measurements of our paving stone. Measurements provided may vary slightly depending on laying application. Best practice is to always have physical product on site before pouring preset structures.



For installation ideas see the Barkman Spaces catalogue or BarkmanConcrete.com

### Broadway 65mm Paver (page 12)







Quartz



Sterling

#### **BC-EXCLUSIVE COLOURS (NEW)**



Graphite

Sierra Grey

### Broadway 100mm Paver (page 21)





Amber





Charcoal





Quartz

Sterling

Natural

### Broadway Planks 100mm Paver (page 21)









Charcoal

Natural



Sterling

Actual colours may vary per region and production facility. Some colours require minimum order quantities.



Sandstone


Natural

### Cobble Paver (page 17)



Charcoal

#### Fjord Paver (page 14)



Bedrock

Glacier

### Flagstone Paver (page 6)





Antique Brown

Sierra Grey

### Holland Paver





own Charce



Sierra Grey

**BC-EXCLUSIVE COLOUR (NEW)** 



Graphite

Natural

# Holland 80mm Paver (page 18)



Charcoal

#### Mesa Flagstone Paver (page 19)





Sierra Grey

Sterling

#### Navarro Paver (page 20)





Charcoal

Sierra Grey

#### Roman Paver (page 8)





Antique Brown

Charcoal





Desert Buff

**BC-EXCLUSIVE COLOURS (NEW)** 





Graphite

Natural

#### Verano Paver (page 11)



Charcoal

Sierra Grey

### **Turfstone Eco Paver**

(page 24)



Natural

### I-Con Edger (page 46)



Charcoal

Desert Buff



Sierra Grey

Granite Edger (page 46)



Charcoal

#### **Bullnose** Paver (page 6)



Charcoal (Roman)

Charcoal (Smooth)

#### Arborwood Slab (page 27)



Kodiak Brown

#### Bridgewood Slab (page 28)





Cedar Brown



Weathered Grey

#### **Brookside Slab** (page 29)





Charcoal

Hazel



Sierra Grey

#### Lexington Slab (page 31)







Sterling

#### **Diamond Face Slab** (page 30)



Natural

Timber Wolf Grey

#### Terrace Slabs (NEW BC-Exclusive) (page 34)





Charcoal

Graphite



Natural

### **Footing Pads**

(page 30)



Natural

### Architextures Wall

(page 36)





Flint

Ash



Sterling

### Bridgewood Wall (page 37)







### Keystone Compac<sup>\*</sup> III Wall (page 37)



Natural



Sierra Grey

Charcoal

**BC-EXCLUSIVE COLOUR (NEW)** 



Graphite

#### MagnumStone<sup>™</sup> Wall (page 38)





Boulder Face -Natural

Ledgestone Face Natural

### Quarry Stone Wall

(page 39)





Charcoal

Sierra Grey

RomanStack<sup>\*</sup> Wall (page 39)





Charcoal

Desert Buff



 ${\tt See}\, {\bf BarkmanConcrete.com}\, {\tt for}\, {\tt any}\, {\tt updated}\, {\tt information}.$ Actual colours may vary per region and production facility. Some colours require minimum order quantities.

### StackStone<sup>\*</sup> Wall







Charcoal

Desert Buff



Sierra Grey

### Barkman Outdoor Kitchen Kits (page 59)





Sierra Grey

**Charcoal Accent** 

### **Quarry Stone** Outdoor Kitchen Kit Countertop (page 59)



Polished Granular Finish

### Architextures Fire Pit (pages 55 )



Ash



Flint

**Keystone Charcoal** Coping

#### Rosetta<sup>®</sup> Fire Pit, **Dimensional Fire Pit** (page 57)





Fond du Lac Copper Canyon



Northern Charcoal Pacific Grey

#### **Quarry Stone** Fire Pit Kits (page 56)



Sierra Grey



Charcoal

#### Smooth Quarry Stone Wall & Fire Pit (pages 39 & 56)





Charcoal

### StackStone<sup>\*</sup> Fire Pit (page 58)





Sierra Grey

#### StackStone<sup>®</sup> Fire Pit Coping (page 58)





Charcoal

Natural

#### **Bridgewood Step** (page 44)



Cedar Brown



Weathered Grey

#### Rosetta<sup>\*</sup> Dimensional and Grand Flagstone Slabs (page 32–33)





Copper Canyon





Northern Charcoal Pacific Grey

#### Rosetta<sup>®</sup> Dimensional and Irregular Steps (page 44)





Copper Canyon

Pacific Grey



Fond du Lac

Northern Charcoal

#### Rosetta<sup>\*</sup> **Belvedere Wall** (page 40)





Pacific Grey





Northern Charcoal

#### Rosetta<sup>\*</sup> **Dimensional Wall** (page 41)





Fond du Lac





Northern Charcoal Pacific Grey

### Rosetta<sup>\*</sup> Kodah Wall



Fond du Lac



Pacific Grey Copper Canyon





Northern Charcoal

#### Rosetta<sup>\*</sup> **Outcropping Wall** (page 42)



Copper Canyon





Pacific Grey



Northern Charcoal

# barkman

BarkmanConcrete.com

Ƴ f 🖸 🞯 🦻 h 🛅

#### Steinbach Office and Distribution Centre

152 Brandt Street Steinbach, MB R5G 0R2 T 204 326 3445 1 800 461 2278 F 204 326 5915 Steinbach@BarkmanConcrete.com

Winnipeg Office and Distribution Centre 901 Gateway Road Winnipeg, MB R2K 3L1 T 204 667 3310 1 800 342 2879 F 204 663 4854 Winnipeg@BarkmanConcrete.com Calgary Office and Distribution Centre 813 McCool Street Box 1136, Crossfield, AB TOM 0S0 T 403 946 4630 F 403 946 4631 Calgary@BarkmanConcrete.com

Vancouver Office Port Moody, BC T 1 800 461 2278 F 604 949 0321 Vancouver@BarkmanConcrete.com Merritt Office and Distribution Centre 1132 Midday Valley Road Merritt, BC V1K 1M9 T 778 661 1408

Saskatoon Distribution Centre 3550 Idylwyld Drive North, Saskatoon, SK S7L 6G3 T 1 800 461 2278

